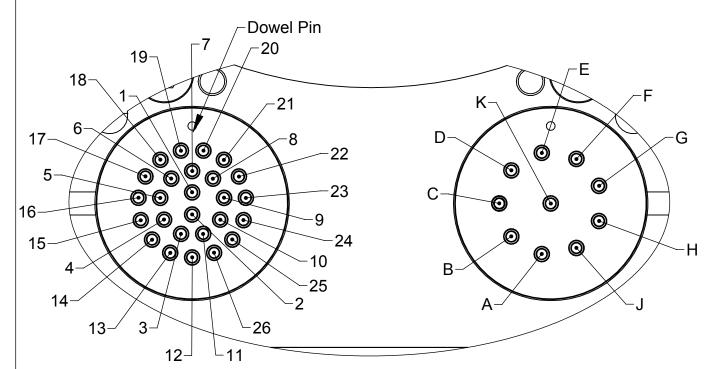


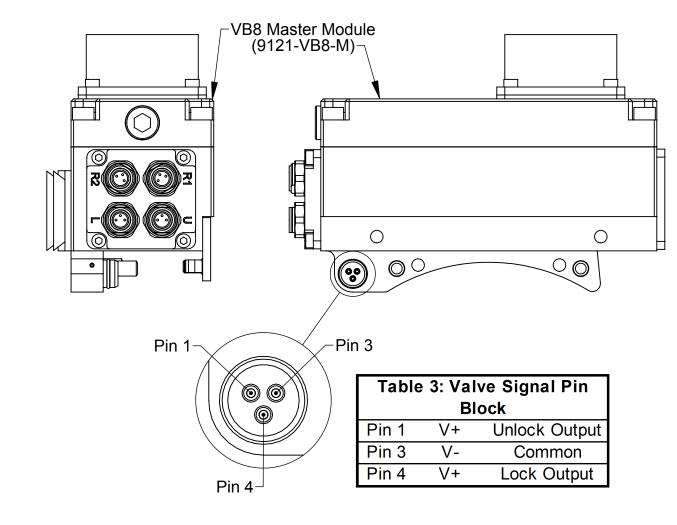
Master Side Pin Blocks DETAIL A SCALE 1.5:1



Tool Side Pin Blocks
DETAIL B
SCALE 1.5:1

Table	1: 26-Pin	
Pin Block		
1	Spare 1	
2	Spare 2	
3	Spare 3	
2 3 4 5 6 7 8	Spare 4	
5	Spare 5	
6	Spare 6	
7	Spare 7	
	Spare 8	
9	Spare 9	
10	Spare 10	
11	Spare 11	
12	Spare 12	
13	Spare 13	
14	Spare 14	
15	Spare 15	
16	Spare 16	
17	Spare 17	
18	Spare 18	
19	Spare 19	
20	Spare 20	
21	Spare 21	
22 23	Spare 22	
23	Spare 23	
24	Spare 24	
24 25	Spare 25	
26	N/C	

Table 2: 10-Pin		
Pin Block		
Α	TSI Out	
В	N/C	
С	Tool ID1	
D	Tool ID2	
E	Tool ID4	
F	TSI In	
G	N/C	
Н	24V	
J	N/C	
K	0V	





DO NOT SCALE DRAWING. ALL DIMENSIONS ARE IN MILLIMETERS.



1031 Goodworth Drive, Apex, NC 27539, USA Tel: +1.919.772.0115 Email: info@ati-ia.com Fax: +1.919.772.8259 www.ati-ia.com ISO 9001 Registered Company

PROPERTY OF ATI INDUSTRIAL AUTOMATION, INC. NOT TO BE REPRODUCED IN ANY MANNER EXCEPT ON ORDER OR WITH PRIOR WRITTEN AUTHORIZATION OF ATI.

DRAWN BY: W. Berrocal, 10/01/09

CHECKED BY: D. Mushow, 10/02/09

VB8 Module Drawing

SCALE SIZE B

DRAWING NUMBER

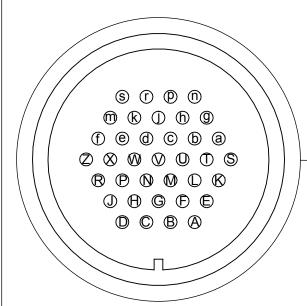
REVISION

3rd ANGLE PROJECTION

PROJECT # 090901-3 SHEET 2 OF 4

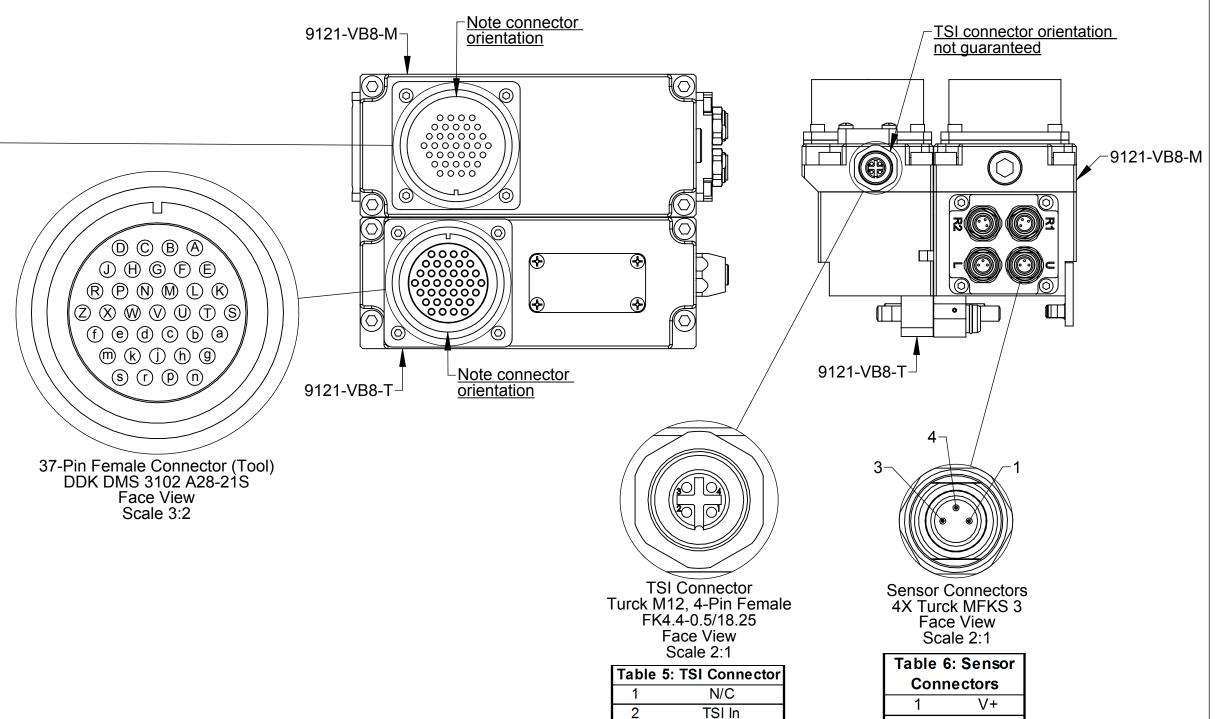
9630-20-VB8

09



37-Pin Male Connector (Master) DDK DMS 3102 A28-21P Face View Scale 3:2

Table 4: 37-Pin DDK Connectors			
37-Pin Male Connector		37-Pin Female Connector	
Pin	Master Side	Tool Side	
Α	Locked I/P	N/C	
В	Unlocked I/P	N/C	
С	RTL1 I/P	N/C	
D	RTL2 I/P	N/C	
Е	RTLV I/P	N/C	
F	Tool ID1	N/C	
G	Tool ID2	N/C	
Н	Tool ID4	N/C	
J	Latch O/P	N/C	
K	Unlatch O/P	N/C	
L	Spare 1	Spare 1	
М	Spare 2	Spare 2	
N	Spare 3	Spare 3	
Р	Spare 4	Spare 4	
R	Spare 5	Spare 5	
S	Spare 6	Spare 6	
Т	Spare 7	Spare 7	
U	Spare 8	Spare 8	
V	Spare 9	Spare 9	
W	Spare 10	Spare 10	
X	Spare 11	Spare 11	
Z	Spare 12	Spare 12	
а	Spare 13	Spare 13	
b	Spare 14	Spare 14	
С	Spare 15	Spare 15	
d	Spare 16	Spare 16	
е	Spare 17	Spare 17	
f	Spare 18	Spare 18	
g	Spare 19	Spare 19	
h	Spare 20	Spare 20	
j	Spare 21	Spare 21	
k	Spare 22	Spare 22	
m	Spare 23	Spare 23	
n	24V	24V	
р	0V	0V	
r	Spare 24	Spare 24	
S	Spare 25	Spare 25	



NOTES: UNLESS OTHERWISE SPECIFIED. INDUSTRIAL AUTOMATION DO NOT SCALE DRAWING. ALL DIMENSIONS ARE IN MILLIMETERS.

1031 Goodworth Drive, Apex, NC 27539, USA Tel: +1.919.772.0115 Email: info@ati-ia.com Fax: +1.919.772.8259 www.ati-ia.com ISO 9001 Registered Company

V-

Output

PROPERTY OF ATI INDUSTRIAL AUTOMATION, INC. NOT TO BE REPRODUCED IN ANY MANNER EXCEPT ON ORDER OR WITH PRIOR WRITTEN AUTHORIZATION OF ATI.

3

DRAWN BY: W. Berrocal, 10/01/09 CHECKED BY: D. Mushow, 10/02/09

TSI Out

N/C

VB8 Module Drawing

DRAWING NUMBER SCALE 2:3

3rd ANGLE PROJECTION

PROJECT # 090901-3 SHEET 3 OF 4

В

9630-20-VB8

3

REVISION 09

