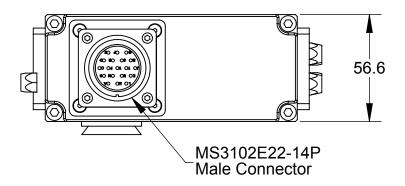
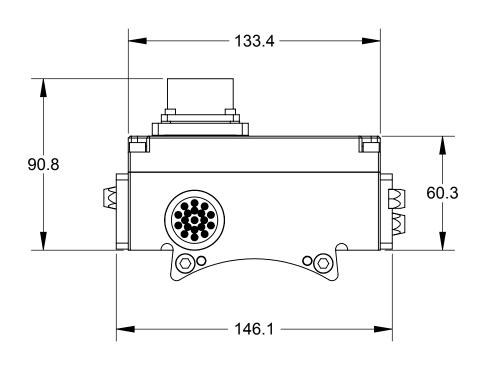
Rev.	Description	Initiator	Date
	ECO 18684: Sheet 3: Added Note 4: Tool-ID Switch is rated for 0.1A / 30VDC.	TBC	3/10/2020

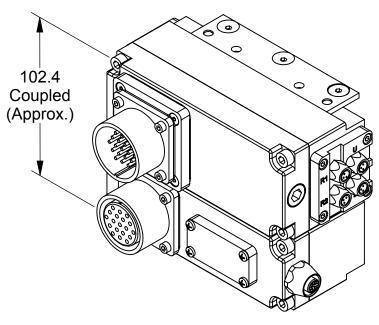
**VB2** Tool Module

### **VB5** Master Module (9121-VB5-M)

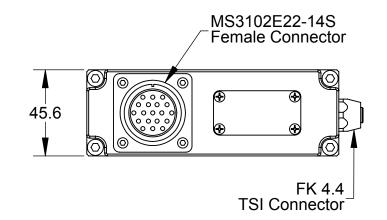




### **VB5M VB2T Dimensions**



# (9121-VB2-T) 60.3 84.5 **−**− 11.6 133.4



### Notes:

3rd ANGLE PROJECTION

The VB5-M/VB2-T module combination supports the use of tool changer NPN sensors (only).
Refer to Sheet 3 (schematic) for additional details related to the tool changer I/O supported for this module configuration.

<u>Sheet Configurations</u> Sheet 1: VB5M VB2T Dimensions

Sheet 2: VB5M VB2T Serviceable Parts Sheet 3: VB5M VB2T Schematic



1031 Goodworth Drive, Apex, NC 27539, USA Tel: +1.919.772.0115 Email: info@ati-ia.com Fax: +1.919.772.8259 www.ati-ia.com ISO 9001 Registered Company

PROPERTY OF ATI INDUSTRIAL AUTOMATION, INC. NOT TO BE REPRODUCED IN ANY MANNER EXCEPT ON ORDER OR WITH PRIOR WRITTEN AUTHORIZATION OF ATI.

DRAWN BY: R. Heavner, 12/15/2007 TITLE CHECKED BY: D. Mushow, 12/17/2007

VB5M VB2T Module Drawing

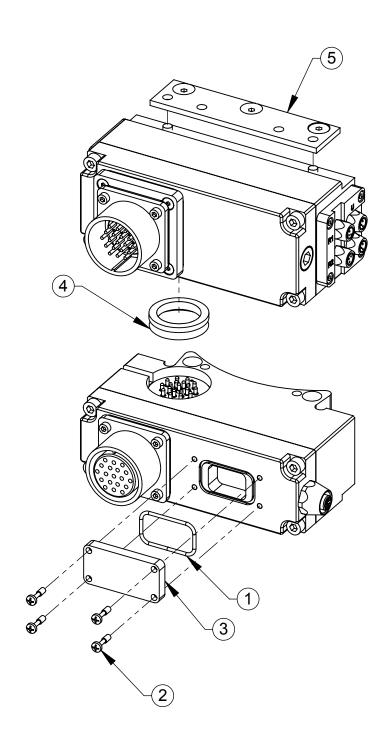
SCALE PROJECT # 071205-1 SHEET 1 OF 3 1:2

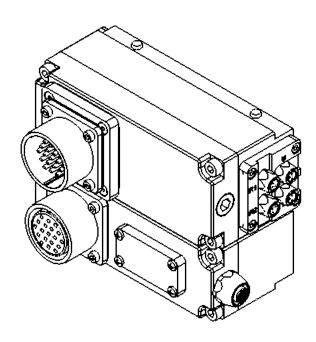
DRAWING NUMBER В

9630-20-VB5M VB2T

REVISION 04

## **VB5M VB2T Serviceable Parts**





# **Serviceable Parts**

ITEM NO.	QTY.	PART NUMBER	DESCRIPTION
1	1	3410-0001092-01	O-ring AS568-023
2	4	3500-9957012-21	CAPTIVE SCREW M3 X 12 SLOTTED HEAD SS
3	1	3700-20-2696	Thick Window for DP/DE45 Master
4	1	4010-0000030-01	V-Ring Seal
5	1	9005-20-1198	Master Cleat Sub-Assembly

NOTES: UNLESS OTHERWISE SPECIFIED.

DO NOT SCALE DRAWING. ALL DIMENSIONS ARE IN MILLIMETERS.



1031 Goodworth Drive, Apex, NC 27539, USA Tel: +1.919.772.0115 Email: info@ati-ia.com Fax: +1.919.772.8259 www.ati-ia.com ISO 9001 Registered Company

PROPERTY OF ATI INDUSTRIAL AUTOMATION, INC. NOT TO BE REPRODUCED IN ANY MANNER EXCEPT ON ORDER OR WITH PRIOR WRITTEN AUTHORIZATION OF ATI.

PROJECT # 071205-1 SHEET 2 OF 3

DRAWN BY: R. Heavner, 12/15/2007 TITLE CHECKED BY: D. Mushow, 12/17/2007

VB5M VB2T Module Drawing

DRAWING NUMBER 1:2

REVISION

9630-20-VB5M VB2T

04

