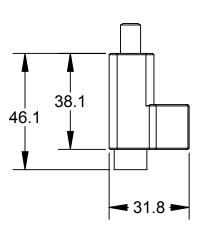
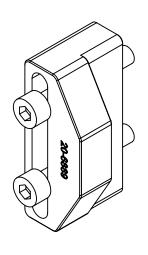
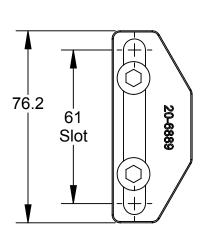
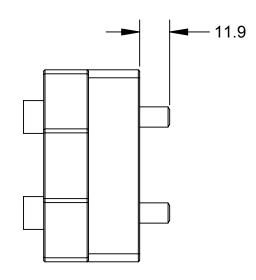
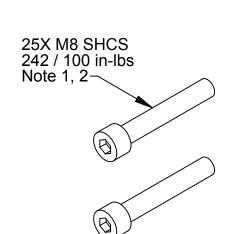
Rev.	Description	Initiator	Date
01	Initial Drawing	WML	02/14/2014

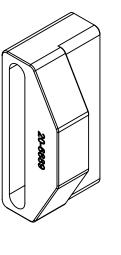












REVISION

01

Notes:
MOLES.

Fasteners shipped loose. To be installed by customer.
Customer to use Loctite or similar thread locker and torque to listed torque value.

ITEM NO.	QTY.	PART NUMBER	DESCRIPTION			
1	1	9120-TSL-SS-7511	TSL Tool Stand Interlock Trip Dog Assembly			
NOTES: UNLESS C SPECIFIED.	OTHERWISE		1031 Goodworth Drive, Apex, NC 27539, USA Tel: +1.919.772.0115 Email: info@ati-ia.com			
DO NOT SCALE D ALL DIMENSIONS MILLIMETERS.		ATT I INDUST	RIAL Fax: +1 919 772 8259 www.ati-ia.com			
WILLIWILTERS.			PROPERTY OF ATI INDUSTRIAL AUTOMATION, INC. NOT TO BE REPRODUCED IN ANY MANNER EXCEPT ON ORDER OR WITH PRIOR WRITTEN AUTHORIZATION OF ATI.			

						PERTY OF ATI INDUSTRIA ANNER EXCEPT ON OF		,			
DRAWN BY:	J. Winterrot	h, 2/14	/14	TITLE	1 04	اء ما المداد ما	. Twin Doo	. ^ -	، با ما مد، م		
CHECKED BY:	D. Norton, 2	2/18/14		TSL Tool Stand Interlock Trip Dog Assembly							
				SCALE	SIZE	DRAWING NUMBER					
PROJECT #	-	SHEET 1	OF 1	2:3	В	9630-20-TS	SL-SS-75	11			

3rd ANGLE PROJECTION