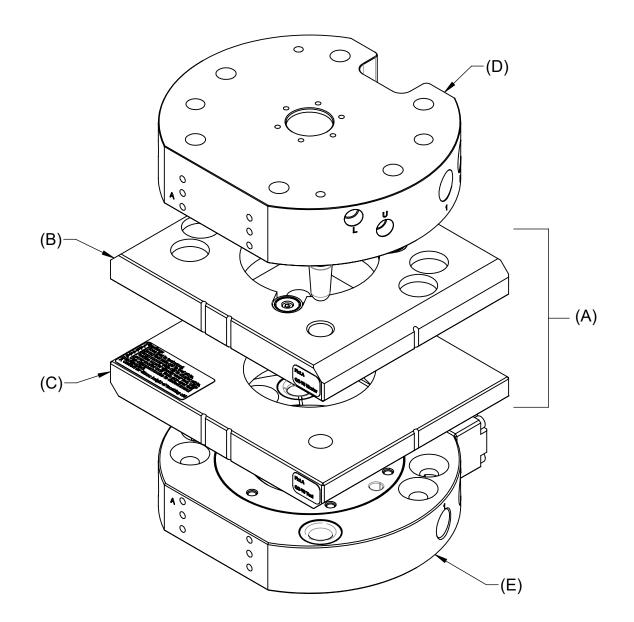
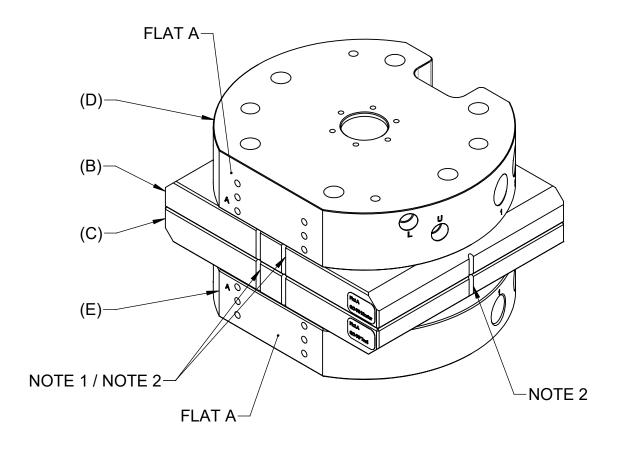
	REV.	DESCRIPTION	INITIATOR	DATE
	02P	DRAWING CHECKED AND CORRECTED	TJL	5/17/24
	03	RELEASE	RKC	1/8/2025





PART NUMBERS:

(A) 9120-076-TEACH: QC-76 TEACHING AID (B) 9120-076M-TEACH: QC-76 MASTER SIDE TEACHING AID

(C) 9120-076T-TEACH: QC-76 TOOL SIDE TEACHING AID (D) QC-76 MASTER, NOTE 3 (E) QC-76 TOOL, NOTE 3

1. DOUBLE NOTCHES ALIGN WITH FLAT A ON QC.
2. NOTCHES USED FOR END EFFECTOR ALIGNMENT.
3. QC SHOWN ONLY FOR REFERENCE. QC NOT INCLUDED WITH TEACHING AID.



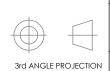
DO NOT SCALE DRAWING. ALL DIMENSIONS ARE IN INCHES.



1031 Goodworth Drive, Apex, NC 27539, USA Tel: +1.919.772.0115 www.ati-ia.com

Fax: +1.919.772.8259 ISO 9001 Registered Company

PROPERTY OF ATI INDUSTRIAL AUTOMATION, INC. NOT TO BE REPRODUCED IN ANY MANNER EXCEPT ON ORDER OR WITH PRIOR WRITTEN AUTHORIZATION OF ATI.



DRAWN BY: T. LIEBE, 5/3/2024 CHECKED BY: M. GALA, 5/16/24

QC-76 TEACHING AID DRAWING

DRAWING NUMBER SCALE PROJECT # 240121-4 SHEET 1 OF 2 1:2

9630-20-TA076

REVISION

03

