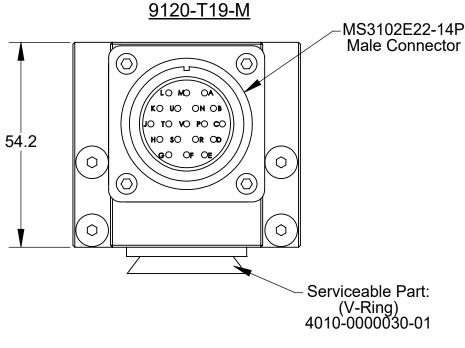


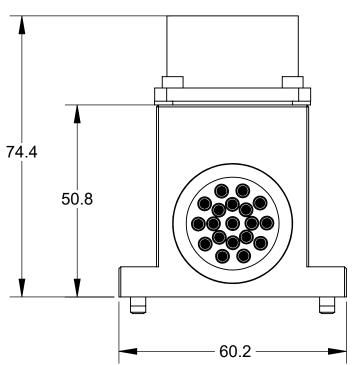
" DANGER!" - Electrical Shock Hazard

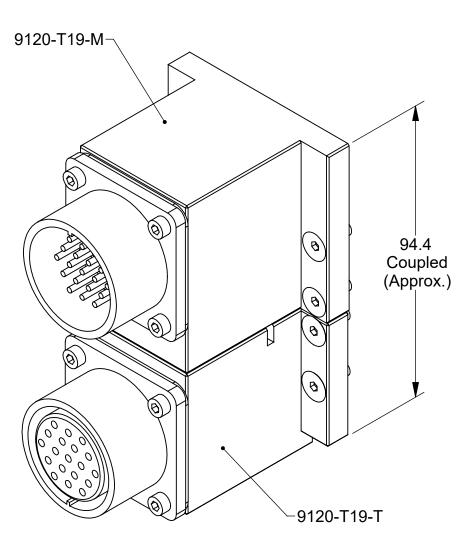
This module has a Voltage of 50V or greater, NO contact should be attempted before removing power. This especially includes separation or insertion of the mating connectors or any contact with the tool changer or its components."

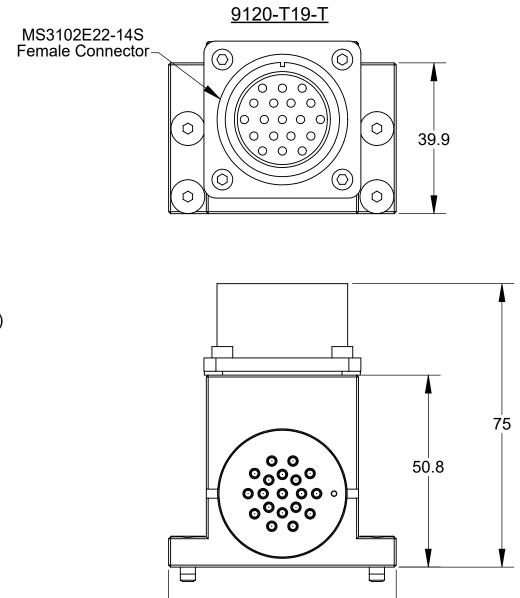
Rev. Description Initiator Date

Eco 19433; Removed Blank Cover Plate. Added
Electrical Shock Note. Added Sheets 2 & 3. Updated to CF 10/20/2020
Current Standard. Updated Title Block.









NOTES: UNLESS OTHERWISE SPECIFIED.

DO NOT SCALE DRAWING. ALL DIMENSIONS ARE IN MILLIMETERS. INDUSTRIAL AUTOMATION

1031 Goodworth Drive, Apex, NC 27539, USA Tel: +1.919.772.0115 www.ati-ia.com Fax: +1.919.772.8259 ISO 9001 Registered Company

60.2

PROPERTY OF ATI INDUSTRIAL AUTOMATION, INC. NOT TO BE REPRODUCED IN ANY MANNER EXCEPT ON ORDER OR WITH PRIOR WRITTEN AUTHORIZATION OF ATI.

3rd ANGLE PROJECTION

RAWN BY: P.Sparrow, 7/1	5/03
ECKED BY: B.Digeso, 9/8/0)3

T19 Module Drawing

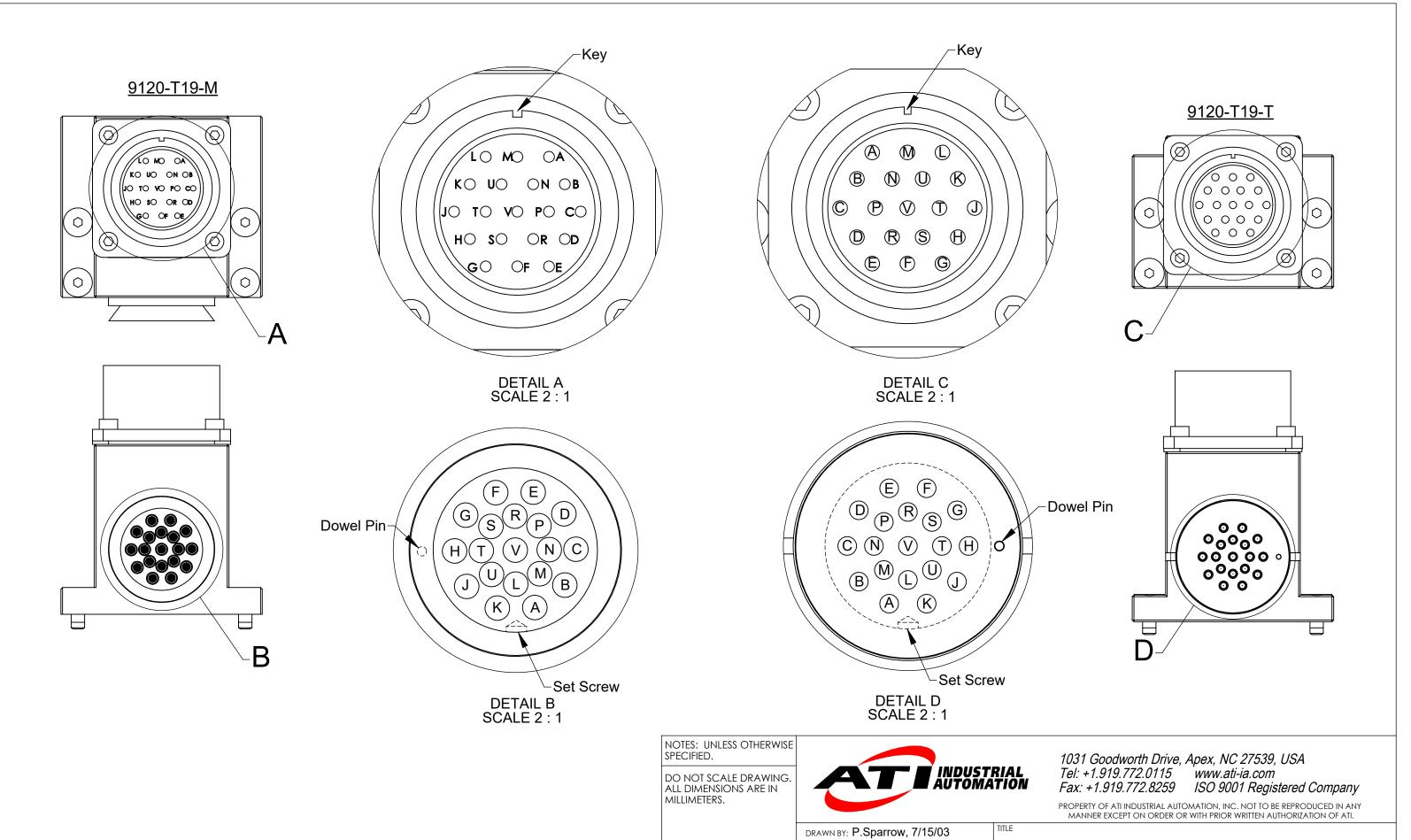
 PROJECT # 030725-3
 SHEET 1 OF 3
 SCALE
 SIZE
 DRAWING NUMBER

 B
 9630-20-T19

DRAWING NUMBER
9630-20-T19

REVISION

05

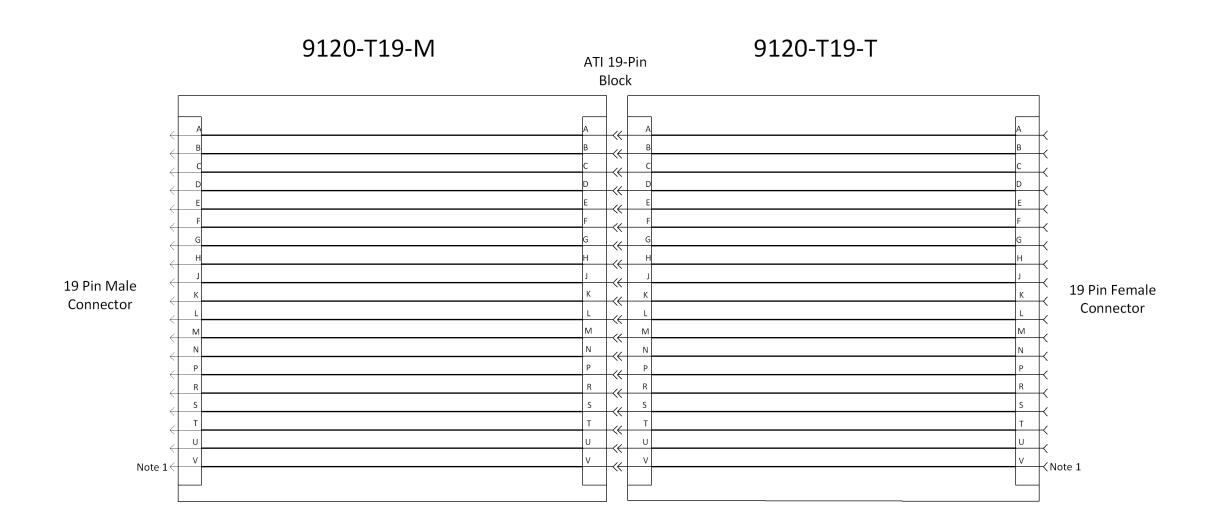


CHECKED BY: B.Digeso, 9/8/03

T19 Module Drawing

SCALE SIZE DRAWING NUMBER
PROJECT # 030725-3 SHEET 2 OF 3 1:1 B 9630-20-T19

REVISION 05



NOTES: UNLESS OTHERWISE SPECIFIED. DO NOT SCALE DRAWING. ALL DIMENSIONS ARE IN MILLIMETERS.



PROJECT # 030725-3

1031 Goodworth Drive, Apex, NC 27539, USA Tel: +1.919.772.0115 www.ati-ia.com Fax: +1.919.772.8259 ISO 9001 Registered Company

PROPERTY OF ATI INDUSTRIAL AUTOMATION, INC. NOT TO BE REPRODUCED IN ANY MANNER EXCEPT ON ORDER OR WITH PRIOR WRITTEN AUTHORIZATION OF ATI.

REVISION

05

3rd ANGLE PROJECTION

DRAWN BY: P.Sparrow, 7/15/03 CHECKED BY: B.Digeso, 9/8/03

T19 Module Drawing

SCALE SHEET 3 OF 3 1:1

DRAWING NUMBER В 9630-20-T19

1. Pin"V" on the amphenol connector is First-to-Mate Last-to-Break at the Tool Changer interface. This pin is recommended for use as ground.