" DANGER!" - Electrical Shock Hazard

This module has a Voltage of 50V or greater, NO contact should be attempted before removing power. This especially includes separation or insertion of the mating connectors or any contact with the tool changer or its components."

Rev. Description Initiator Date Eco 19433; Removed Blank Cover Plate. Added Electrical Shock Note. Added Sheets 2 & 3. Updated to Current Standard. Updated Title Block. CF 10/20/2020

9120-T19-T-VL

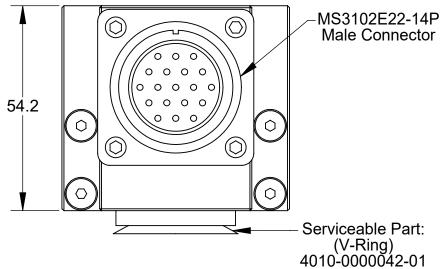
0

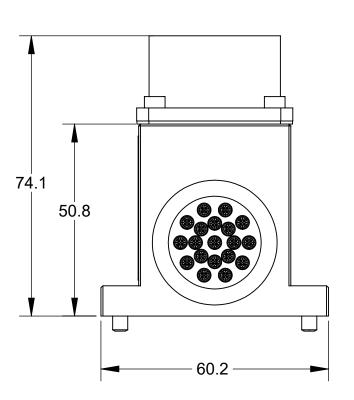
0

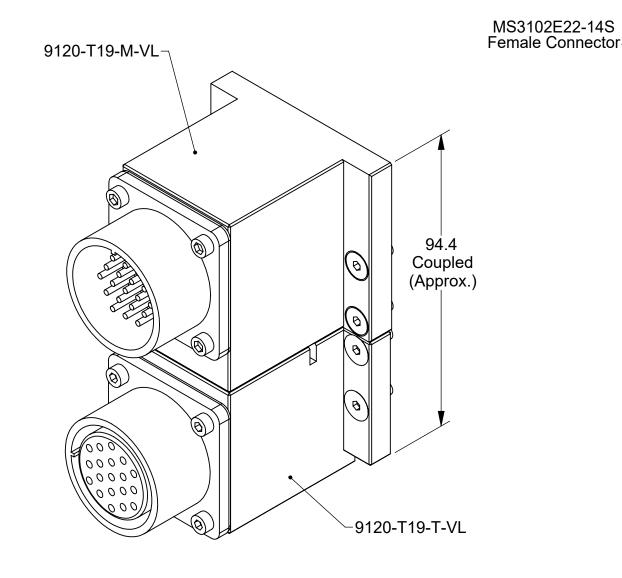
39.9

0

9120-T19-M-VL







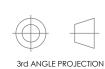
NOTES: UNLESS OTHERWISE SPECIFIED.

DO NOT SCALE DRAWING. ALL DIMENSIONS ARE IN MILLIMETERS.



1031 Goodworth Drive, Apex, NC 27539, USA Tel: +1.919.772.0115 www.ati-ia.com ISO 9001 Registered Company Fax: +1.919.772.8259

PROPERTY OF ATI INDUSTRIAL AUTOMATION, INC. NOT TO BE REPRODUCED IN ANY MANNER EXCEPT ON ORDER OR WITH PRIOR WRITTEN AUTHORIZATION OF ATI.

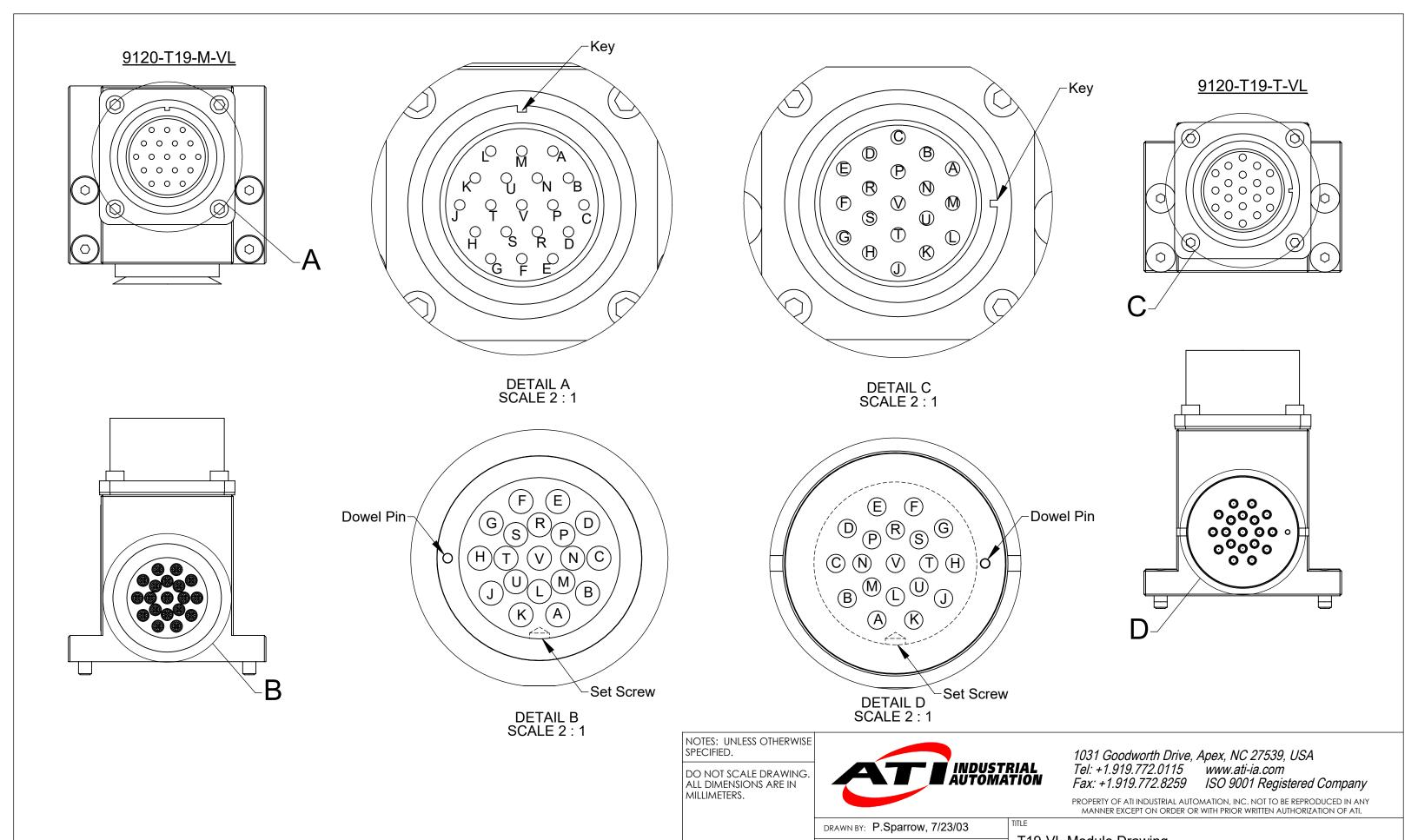


DRAWN BY:	P.Sparrow, 7/23/03
CHECKED BY:	B.Digeso, 10/29/04

T19-VL Module Drawing

SCALE PROJECT # 030725-3 SHEET 1 OF 3 1:1 В

DRAWING NUMBER 9630-20-T19-VL REVISION 04



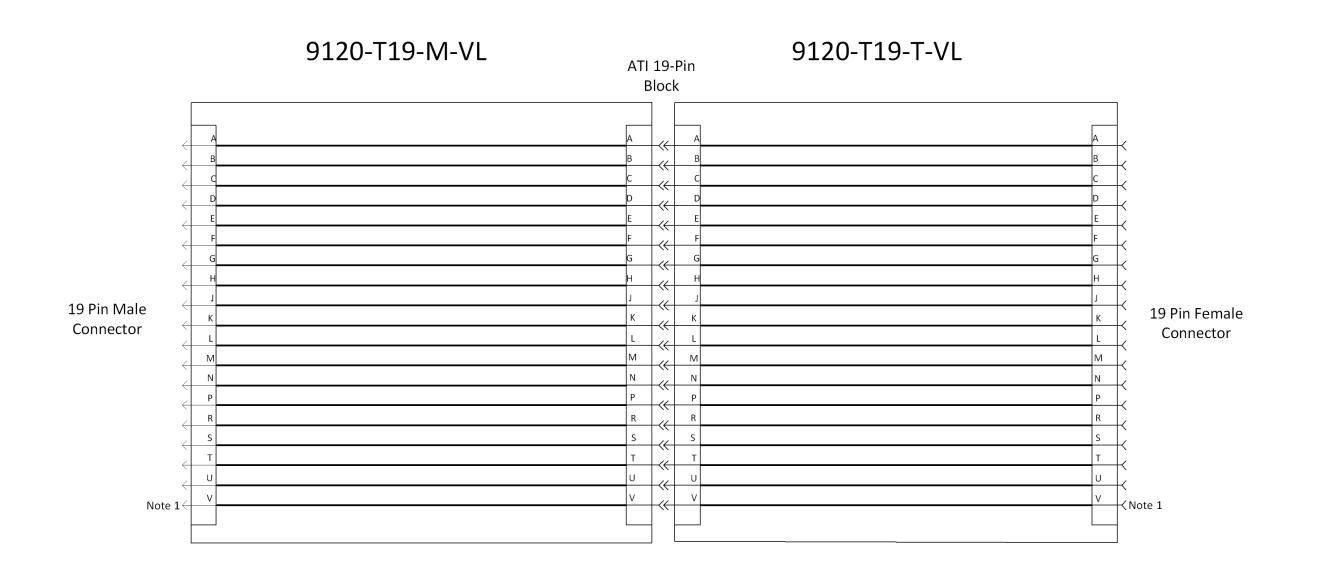
CHECKED BY: B.Digeso, 10/29/04

T19-VL Module Drawing

SCALE SIZE DRAWING NUMBER

PROJECT # 030725-3 SHEET 2 OF 3 1:1 B 9630-20-T19-VL

REVISION 04



NOTES: UNLESS OTHERWISE SPECIFIED. DO NOT SCALE DRAWING. ALL DIMENSIONS ARE IN MILLIMETERS.

PROJECT # 030725-3

1031 Goodworth Drive, Apex, NC 27539, USA Tel: +1.919.772.0115 www.ati-ia.com Fax: +1.919.772.8259 ISO 9001 Registered Company

PROPERTY OF ATI INDUSTRIAL AUTOMATION, INC. NOT TO BE REPRODUCED IN ANY MANNER EXCEPT ON ORDER OR WITH PRIOR WRITTEN AUTHORIZATION OF ATI.

REVISION

04

3rd ANGLE PROJECTION

DRAWN BY: P.Sparrow, 7/23/03 CHECKED BY: B.Digeso, 10/29/04

SHEET 3 OF 3

T19-VL Module Drawing

SCALE

В

1:1

DRAWING NUMBER 9630-20-T19-VL

Pin V on ATI 19 pin Block is "First-To-Mate and Last-To-Break " contact and is recommended as ground.