"DANGER!" - Electrical Shock Hazard

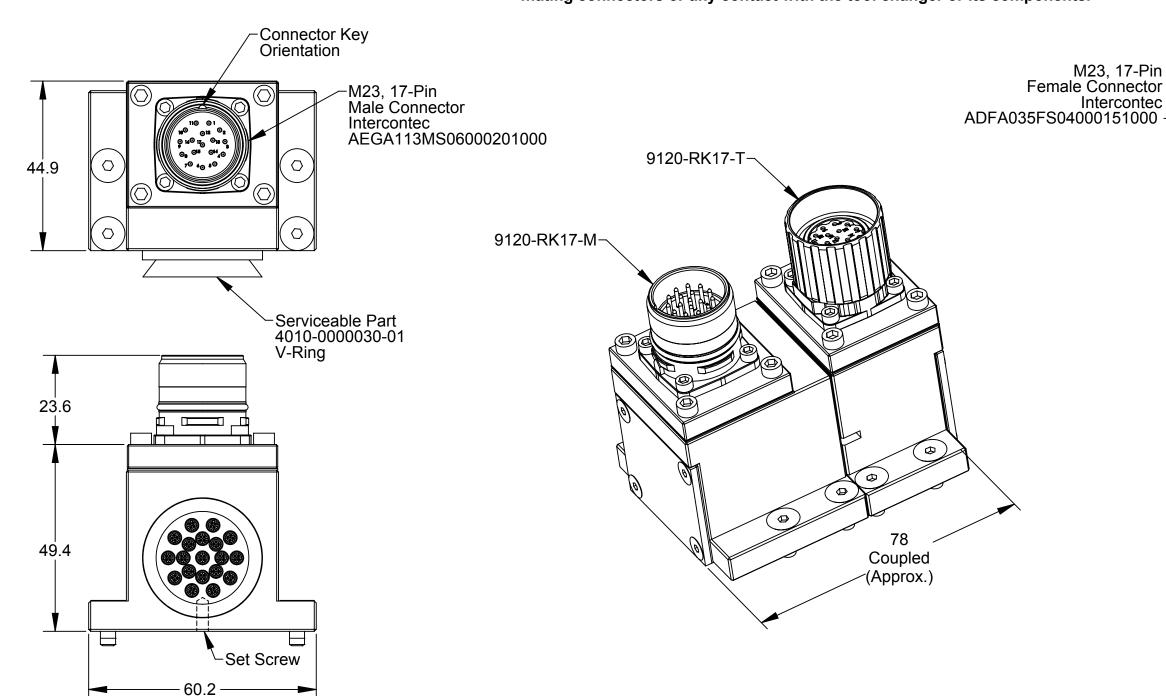
This module has a Voltage of 50V or greater, NO contact should be attempted before removing power. This especially includes separation or insertion of the mating connectors or any contact with the tool changer or its components.

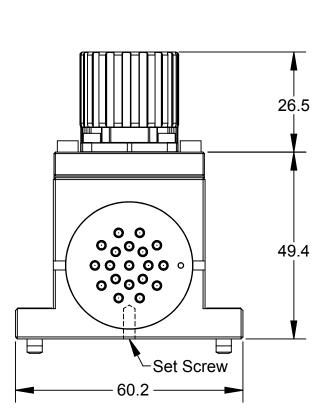
Description Date 01P PDL 1/21/2016 Initial Release 02 PDL Production Release 7/8/2016

> Connector Key Orientation

33.3

9120-RK17-T





9120-RK17-M

- Module Electrical rating: 3.5 Amps / 125 VAC
 Customer approval of electrical schematic is required.
 Customer is to approve connector selection and orientation.
 See Sheet 3 for module wiring schematic.
- 5. See Sheet 2 for Customer Interface information.



3rd ANGLE PROJECTION

1031 Goodworth Drive, Apex, NC 27539, USA Tel: +1.919.772.0115 Email: info@ati-ia.com Fax: +1.919.772.8259 www.ati-ia.com ISO 9001 Registered Company

PROPERTY OF ATI INDUSTRIAL AUTOMATION, INC. NOT TO BE REPRODUCED IN ANY MANNER EXCEPT ON ORDER OR WITH PRIOR WRITTEN AUTHORIZATION OF ATI.

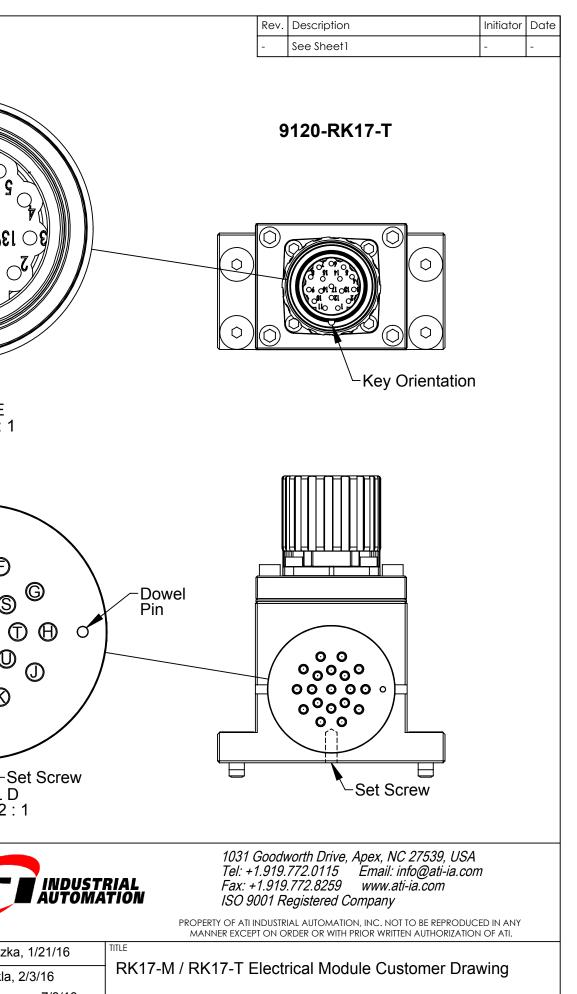
DRAWN BY: P.Luczka, 1/21/16 CHECKED BY: A.Takla, 2/3/16 D. Flessner, 7/8/16

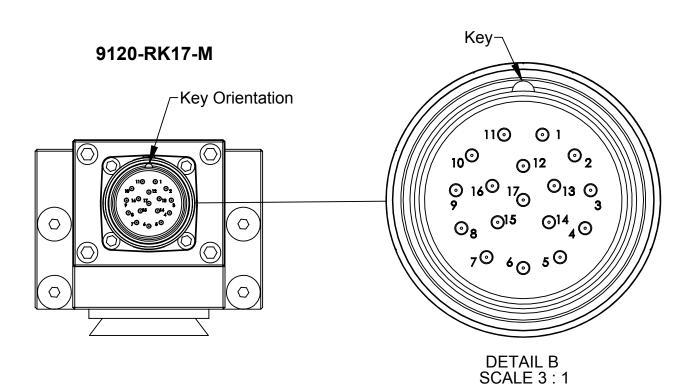
RK17-M / RK17-T Electrical Module Customer Drawing

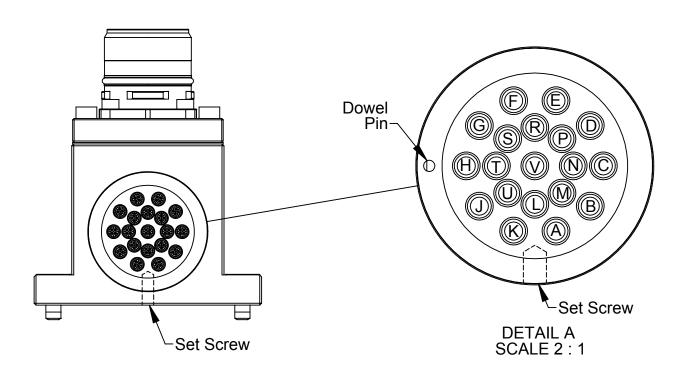
PROJECT # 071218-1 SHEET 1 OF 3

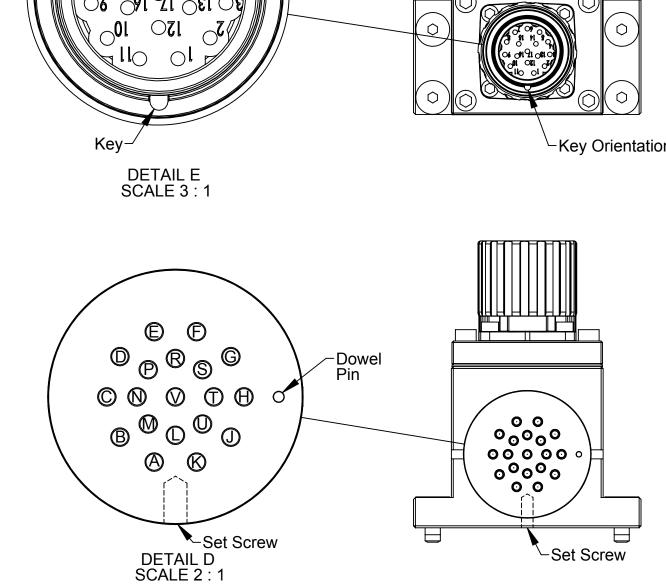
SCALE 1:1 В

DRAWING NUMBER 9630-20-RK17 REVISION 02







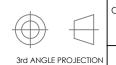


NOTES: UNLESS OTHERWISE SPECIFIED.

DO NOT SCALE DRAWING. ALL DIMENSIONS ARE IN MILLIMETERS.



DRAWN BY: P.Luczka, 1/21/16



CHECKED BY: A.Takla, 2/3/16 D. Flessner, 7/8/16

SCALE PROJECT # 071218-1 SHEET 2 OF 3 1:1

DRAWING NUMBER В 9630-20-RK17 REVISION 02

Description Initiator Date See Sheet1

10 11 12 13 16 17 17 (N/C)(N/C)(N/C)(N/C)

ATI 19-Pin

Block

9120-RK17-M

M23, 17-Pin **Female Connector**

Notes:

M23, 17-Pin

Male Connector

1. ATI pin "V" is "First-To-Mate and Last-To-Break" contact, recommended as ground.



3rd ANGLE PROJECTION

9120-RK17-T

1031 Goodworth Drive, Apex, NC 27539, USA Tel: +1.919.772.0115 Email: info@ati-ia.com Fax: +1.919.772.8259 www.ati-ia.com ISO 9001 Registered Company

PROPERTY OF ATI INDUSTRIAL AUTOMATION, INC. NOT TO BE REPRODUCED IN ANY MANNER EXCEPT ON ORDER OR WITH PRIOR WRITTEN AUTHORIZATION OF ATI.

DRAWN BY: P.Luczka, 1/21/16 CHECKED BY: A.Takla, 2/3/16

RK17-M / RK17-T Electrical Module Customer Drawing

SCALE PROJECT # 071218-1 SHEET 3 OF 3 1:1

D. Flessner, 7/8/16

В

DRAWING NUMBER 9630-20-RK17

REVISION 02