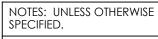
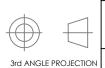


- Module Electrical rating: 3 AMPS / 30 VDC
 Customer approval of electrical schematic is required.
 Customer is to approve connector selection and orientation.
 See Sheet 2 for Customer Interface information.
 See sheet 3 for module wiring schematic.



DO NOT SCALE DRAWING. ALL DIMENSIONS ARE IN MILLIMETERS.





1031 Goodworth Drive, Apex, NC 27539, USA Tel: +1.919.772.0115 Email: info@ati-ia.com Fax: +1.919.772.8259 www.ati-ia.com ISO 9001 Registered Company

PROPERTY OF ATI INDUSTRIAL AUTOMATION, INC. NOT TO BE REPRODUCED IN ANY MANNER EXCEPT ON ORDER OR WITH PRIOR WRITTEN AUTHORIZATION OF ATI.

PROJECT # 140424-1 SHEET 1 OF 3

DRAWN BY: P.Luczka, 4/28/14 CHECKED BY: W.Berrocal, 7/1/14 M.Hallmark, 7/3/14

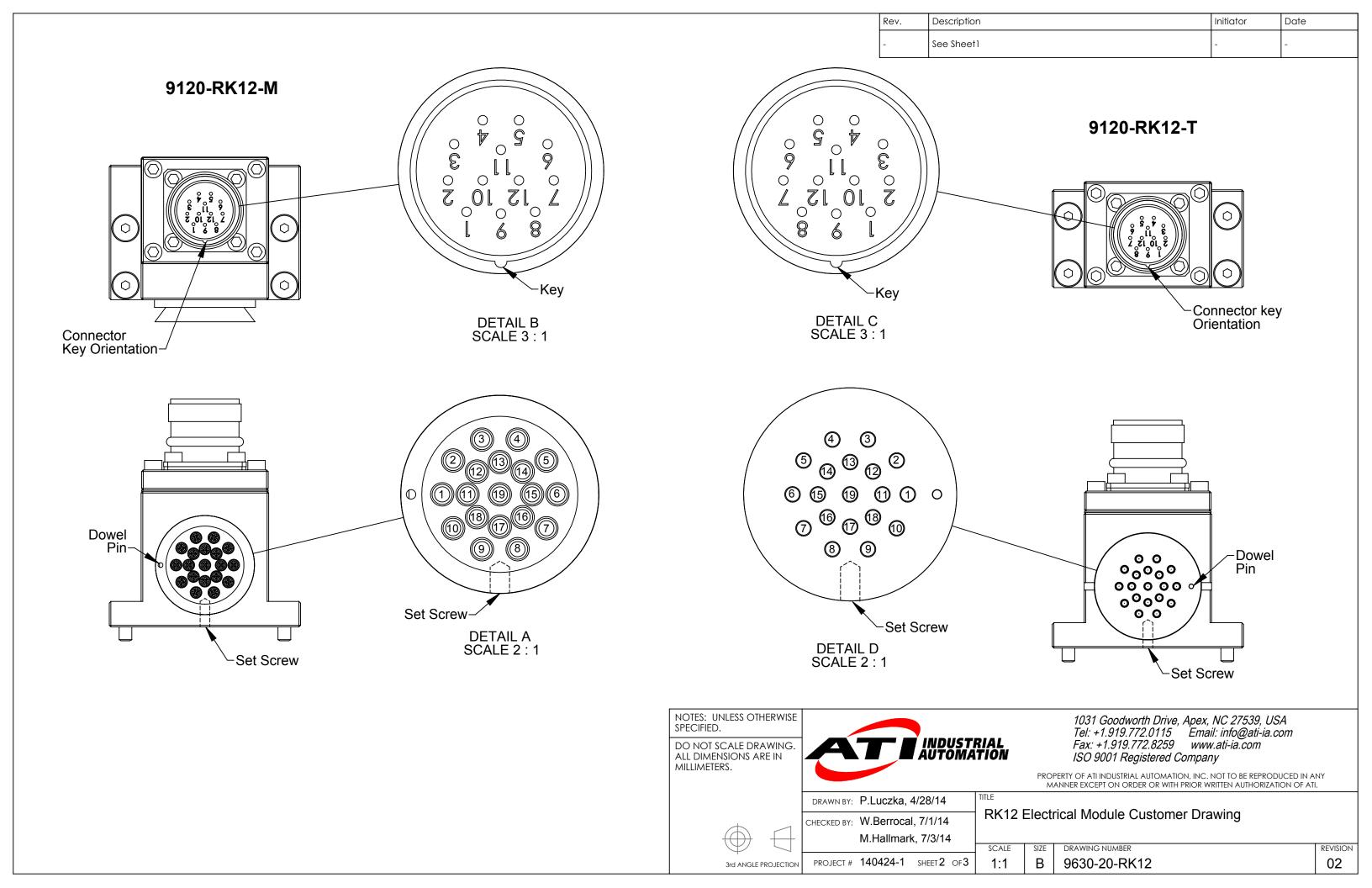
RK12 Electrical Module Customer Drawing

DRAWING NUMBER SCALE 1:1 В

9630-20-RK12

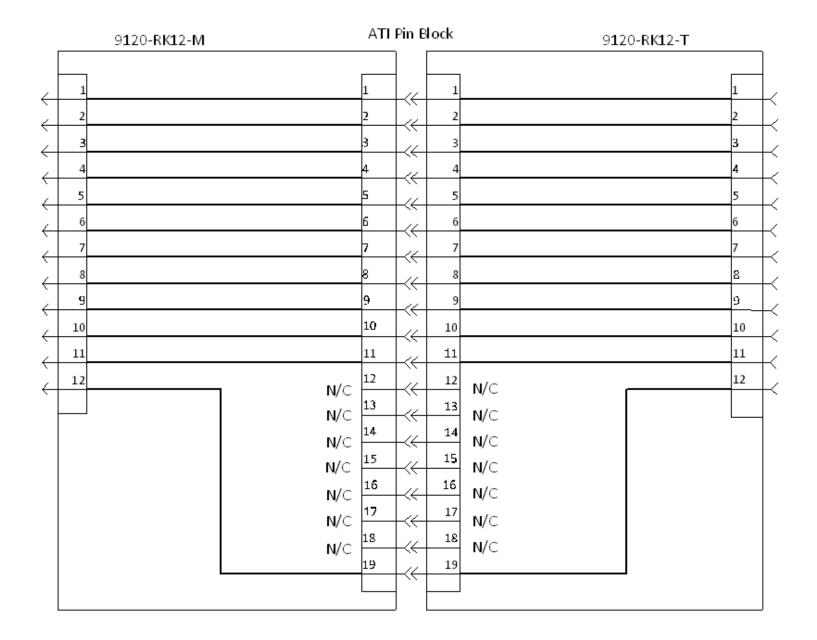
02

REVISION



Description See Sheet1

M23, 12-Pin Male Connector RDE #RC-12P1N122300



M23, 12-Pin Female Connector RDE#RC-12S1N12230

Notes:

Pin 19 on the ATI pin block is "First-To-Mate" and "Last-To-Break" contact and is recommended as ground.



1031 Goodworth Drive, Apex, NC 27539, USA Tel: +1.919.772.0115 Email: info@ati-ia.com Fax: +1.919.772.8259 www.ati-ia.com ISO 9001 Registered Company

PROPERTY OF ATI INDUSTRIAL AUTOMATION, INC. NOT TO BE REPRODUCED IN ANY MANNER EXCEPT ON ORDER OR WITH PRIOR WRITTEN AUTHORIZATION OF ATI.

DRAWN BY: P.Luczka, 4/28/14 **RK12 Electrical Module Customer Drawing**

CHECKED BY: W.Berrocal, 7/1/14 M.Hallmark, 7/3/14 SCALE

PROJECT # 140424-1 SHEET 3 OF 3 1:1

DRAWING NUMBER В

9630-20-RK12

REVISION

02