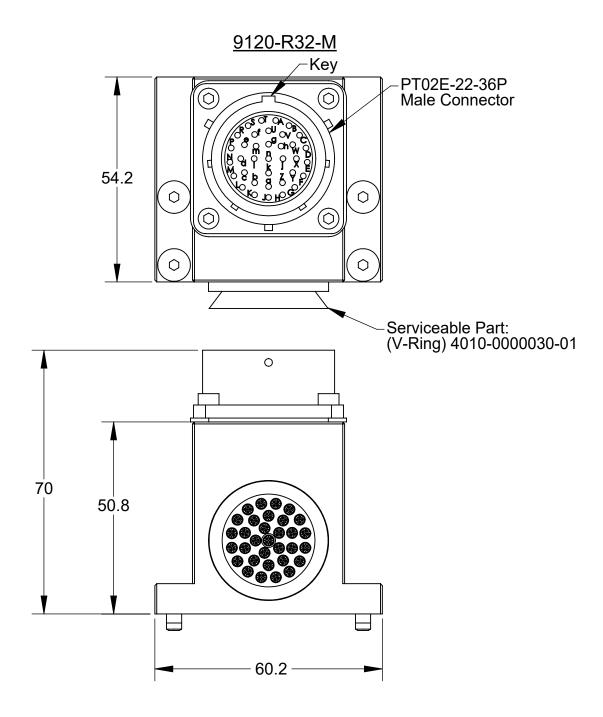


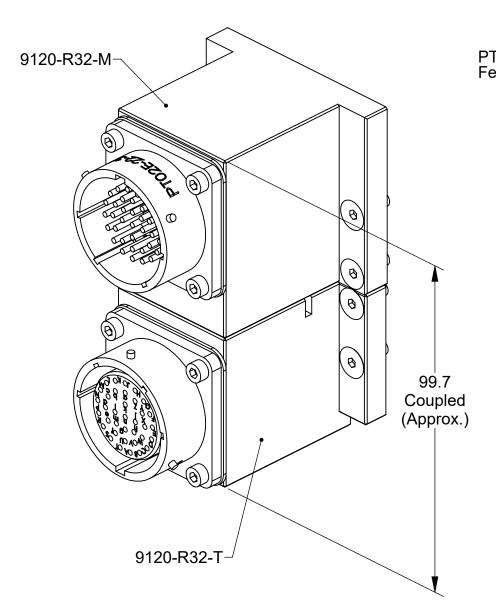
## " DANGER!" - Electrical Shock Hazard

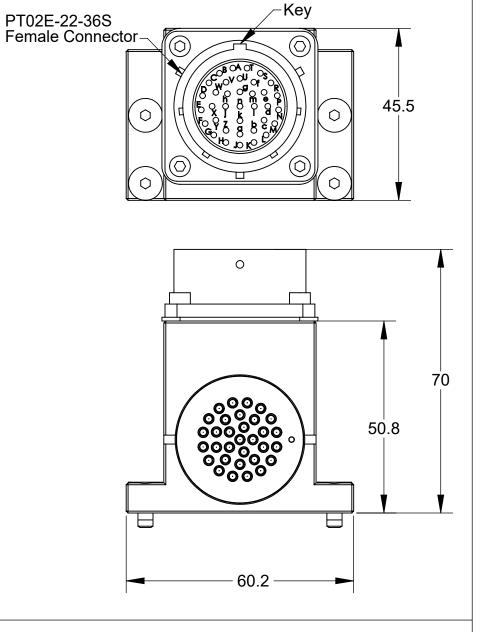
This module has a Voltage of 50V or greater, NO contact should be attempted before removing power. This especially includes separation or insertion of the mating connectors or any contact with the tool changer or its components."

Rev.	Description	Initiator	Date
	Eco 19433; Removed Blank Cover Plate. Added Electrical Shock Note. Added Sheets 2 & 3. Updated to Current Standard. Updated Title Block.	CF	10/19/2020

9120-R32-T







NOTES: UNLESS OTHERWISE SPECIFIED.

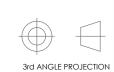
DO NOT SCALE DRAWING. ALL DIMENSIONS ARE IN MILLIMETERS.



SHEET 1 OF 3

1031 Goodworth Drive, Apex, NC 27539, USA Tel: +1.919.772.0115 www.ati-ia.com Fax: +1.919.772.8259 ISO 9001 Registered Company

PROPERTY OF ATI INDUSTRIAL AUTOMATION, INC. NOT TO BE REPRODUCED IN ANY MANNER EXCEPT ON ORDER OR WITH PRIOR WRITTEN AUTHORIZATION OF ATI.



DRAWN BY: J.Snape, 3/24/04
CHECKED BY: BKD, 3/25/04

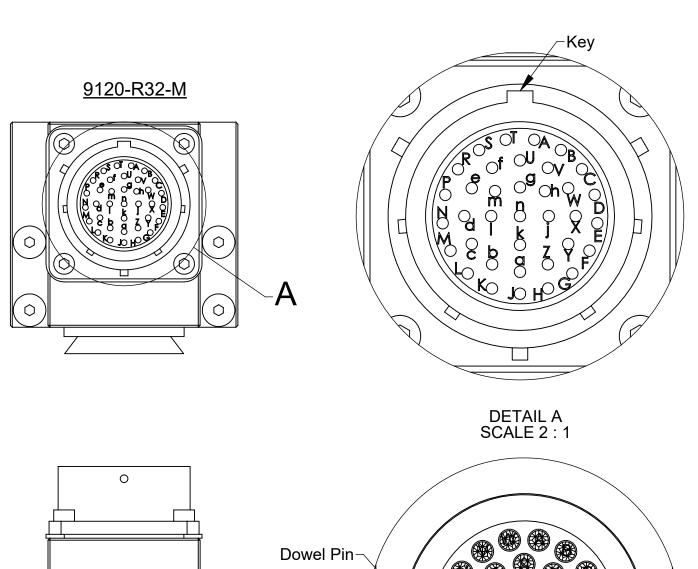
PROJECT # 040316-1

R32 Module Drawing

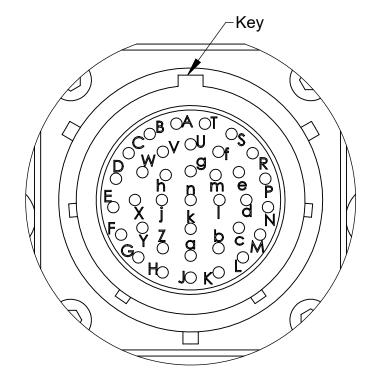
SCALE SIZE DRAWING NUMBER

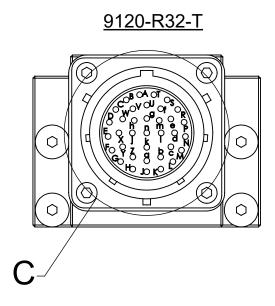
1:1 B 9630-20-R32

REVISION 05

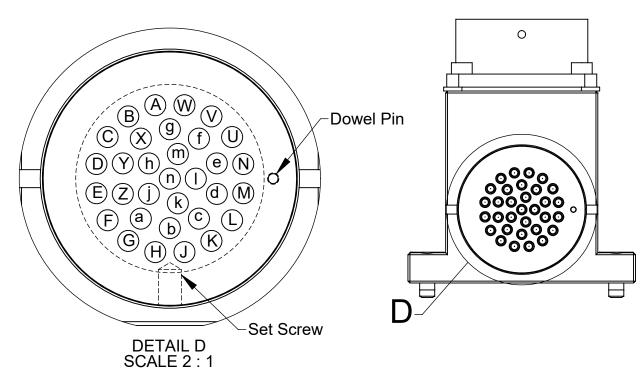


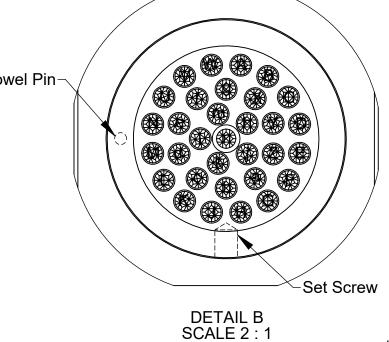
В





**DETAIL C** SCALE 2:1





NOTES: UNLESS OTHERWISE SPECIFIED.

DO NOT SCALE DRAWING. ALL DIMENSIONS ARE IN MILLIMETERS.



1031 Goodworth Drive, Apex, NC 27539, USA Tel: +1.919.772.0115 www.ati-ia.com www.ati-ia.com ISO 9001 Registered Company Fax: +1.919.772.8259

PROPERTY OF ATI INDUSTRIAL AUTOMATION, INC. NOT TO BE REPRODUCED IN ANY MANNER EXCEPT ON ORDER OR WITH PRIOR WRITTEN AUTHORIZATION OF ATI.

3rd ANGLE PROJECTION

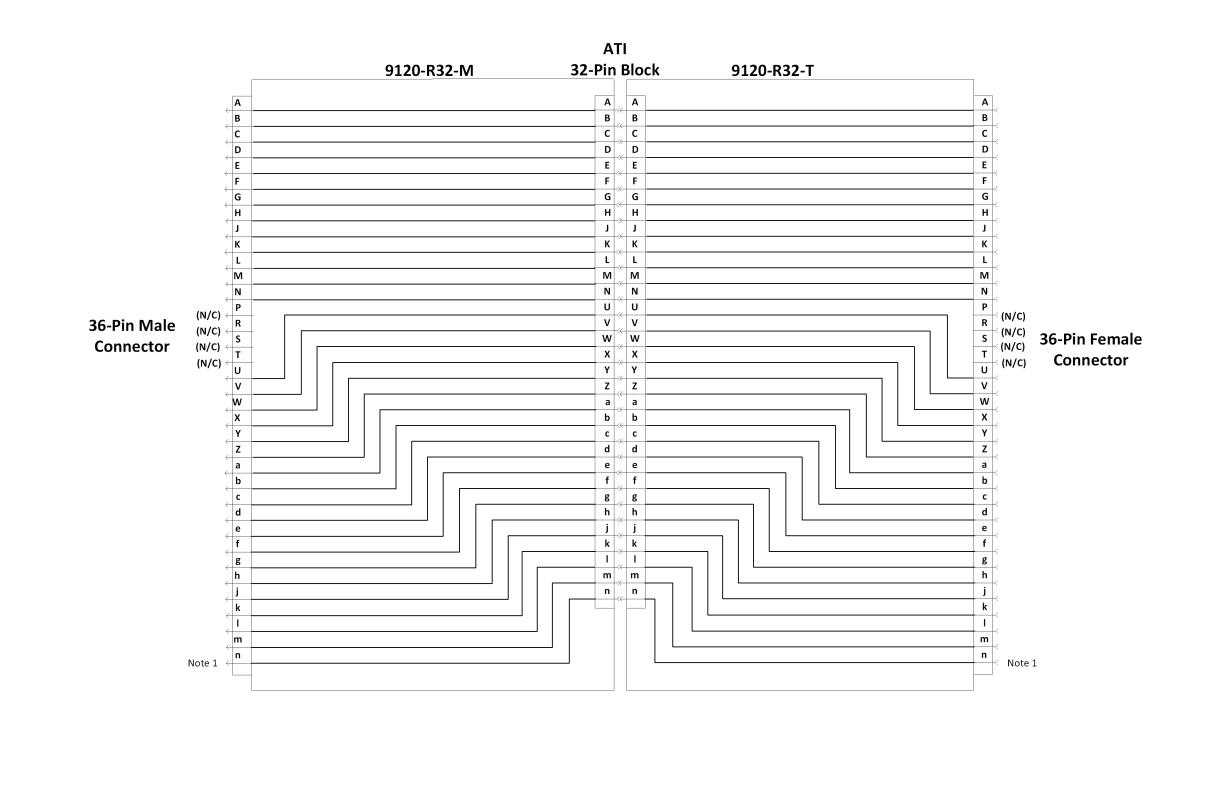
DRAWN BY: J.Snape, 3/24/04 CHECKED BY: BKD, 3/25/04

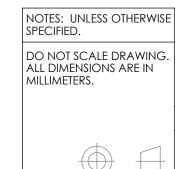
R32 Module Drawing

DRAWING NUMBER SCALE PROJECT # **040316-1** SHEET 2 OF 3 1:1 В 9630-20-R32

REVISION

05





SHEET 3 OF 3

1031 Goodworth Drive, Apex, NC 27539, USA Tel: +1.919.772.0115 www.ati-ia.com Fax: +1.919.772.8259 ISO 9001 Registered Company

PROPERTY OF ATI INDUSTRIAL AUTOMATION, INC. NOT TO BE REPRODUCED IN ANY MANNER EXCEPT ON ORDER OR WITH PRIOR WRITTEN AUTHORIZATION OF ATI.

REVISION

05

PROJECT # **040316-1** 

3rd ANGLE PROJECTION

DRAWN BY: J.Snape, 3/24/04 CHECKED BY: BKD, 3/25/04

R32 Module Drawing

DRAWING NUMBER SCALE SIZE 1:1 В 9630-20-R32

1. Pin 'n' on PT connectors is first-to-mate, last-to-break at tool changer interface. This pin is recommended for use as ground.