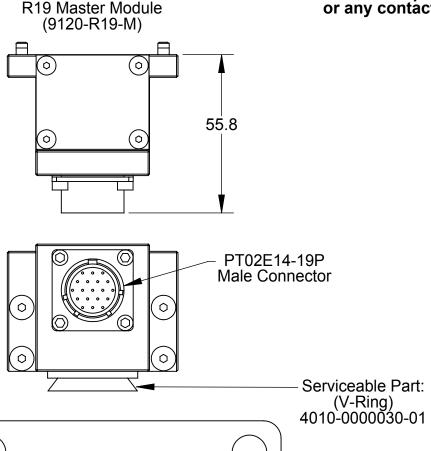
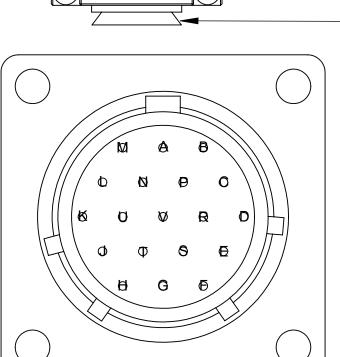
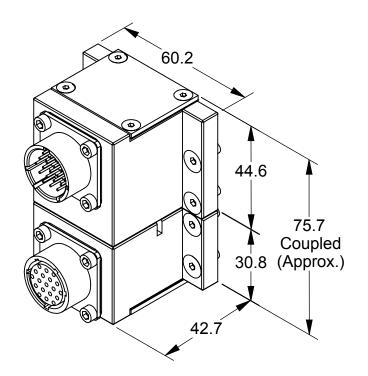
PROPERTY OF ATI INDUSTRIAL AUTOMATION, INC. NOT TO BE REPRODUCED IN ANY MANNER EXCEPT ON ORDER OR WITH PRIOR WRITTEN AUTHORIZATION OF ATI.

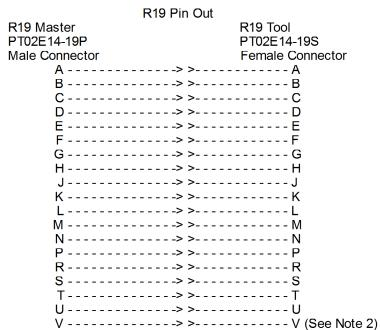
"DANGER! - For electrical modules using > 60VDC or 42 VAC, NO contact should be attemped before removing power. This especially includes separation or insertion of the mating connectors or any contact with the tool changer or its components."

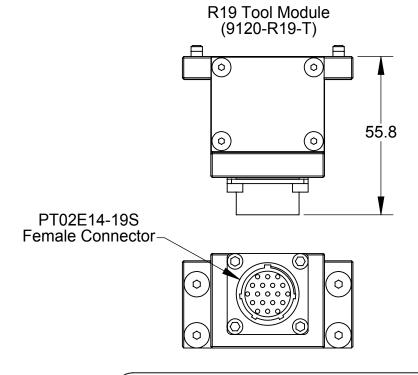
Rev.	Description	Initiator	Date
04	ECO 4493: updated Vview of R19 Connector.	KLP	3/14/2006
05	ECO 5942; Added "Danger! remove power" note.	CDM	12/5/2007

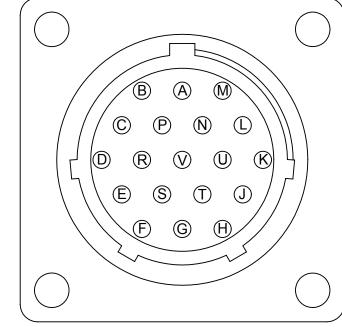












 Large views of connectors are 3:1 scale.
Pin "V" on the amphenol connectors is First-to-mate Last-to-break at the Tool Changer interface. This pin is recommended for use as ground.

NOTES: UNLESS OTHERWISE SPECIFIED

DO NOT SCALE DRAWING. DRAWN IN SOLIDWORKS. ALL DIMENSIONS ARE IN MILLIMETERS.



1031 Goodworth Drive, Apex, NC 27539, USA Tel: +1.919.772.0115 Email: info@ati-ia.com Fax: +1.919.772.8259 www.ati-ia.com ISO 9001 Registered Company



DRAWN BY: P.Sparrow, 7/11/03 CHECKED BY: B.Digeso, 9/8/03 WEIGHT LBS: .71 ASSEMBLY REF:

R19 Module Drawing

SCALE DRAWING NUMBER 9630-20-R19-05 3:4

PRODUCT RELEASE #030725-3 DATE: SHEET 1 OF 1