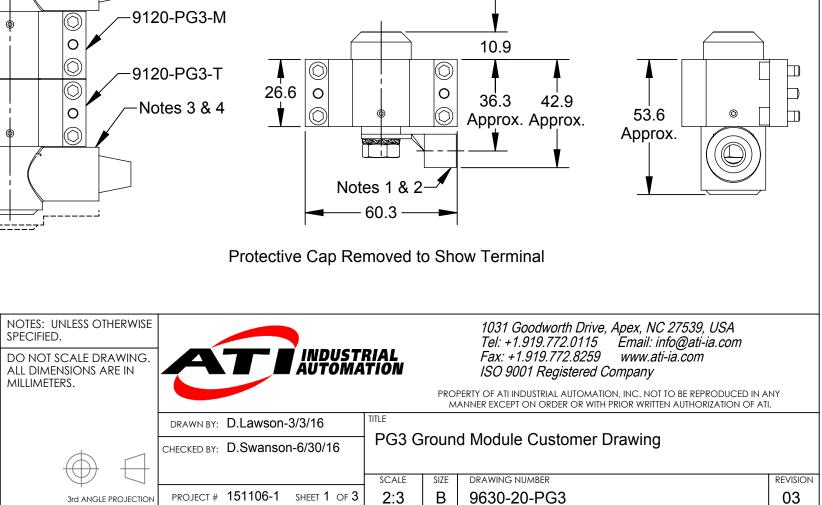
9120-PG3-M 9120-PG3-T 9120-PG3-M Master Side Ground Module 30.2 Notes 1 & 2 38.1 44.8  $\bigcirc$ Approx. Approx. 26.6 0 0 21.4  $\bigcirc$  $\bigcirc$ -Notes 3 & 4 - 60.3 14 Protective Cap Removed to Show Terminal 53.6 Approx. -9120-PG3-M  $\bigcirc$  $\bigcirc$ 0 0 - 21.4 107.6  $\bigcirc$  $\bigcirc$ 9120-PG3-T Coupled  $\bigcirc$  $\bigcirc$ Approx. -Notes 3 & 4 0 0 53.6  $\bigcirc$ Approx. 53.6 48 30.2 Approx. Approx. <u>\_\_\_\_</u> 6 MIN

Note 7

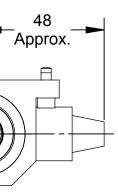
## Notes:

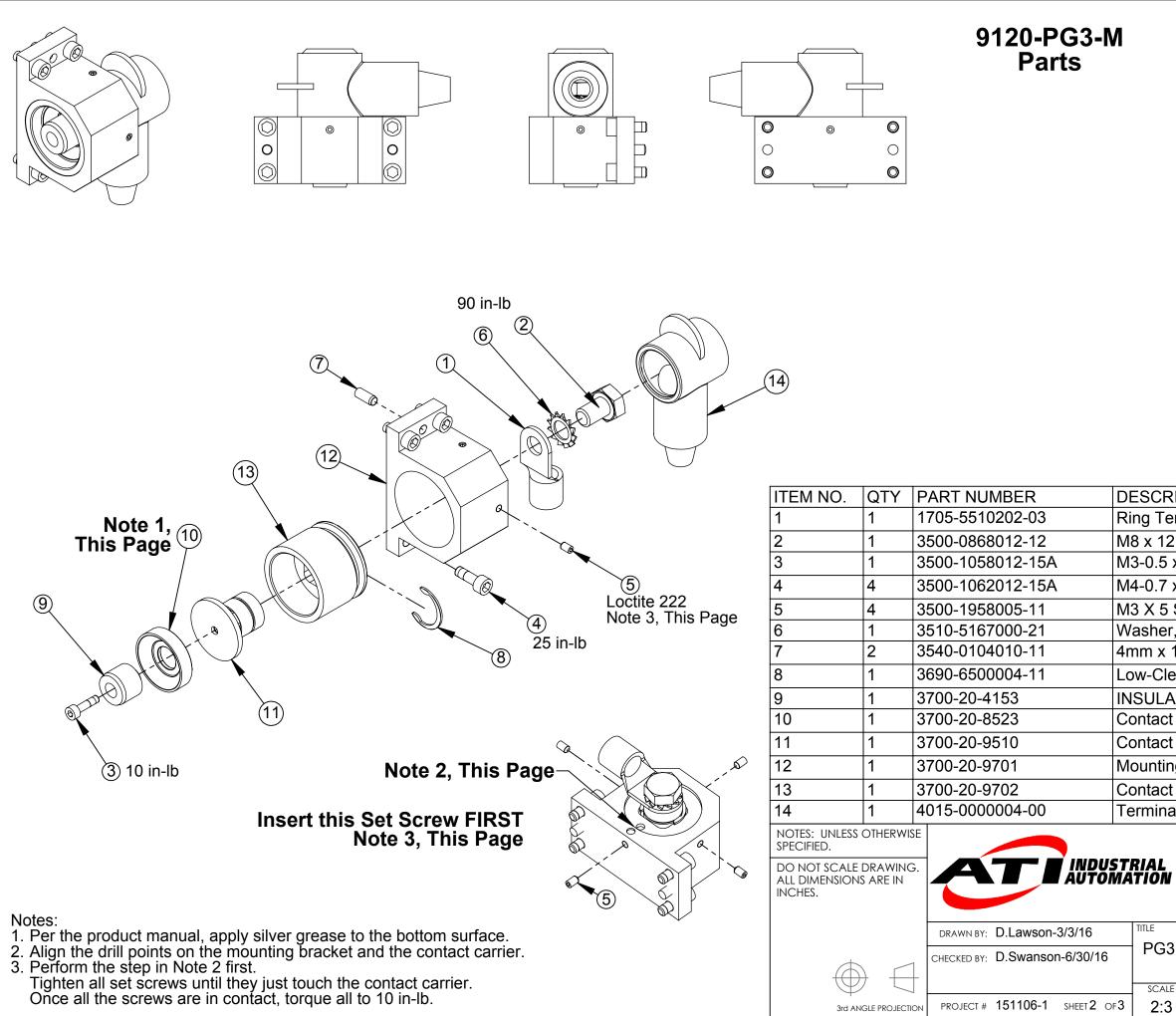
- 1. Supplied with #2 AWG [35mm^2] ring terminal for 5/16" [8mm] stud. Other sizes are available or may be customer supplied.
- The ring terminal may be oriented as needed for left, right, or radial connection.
   The rubber protective cap shown is sized for 8-2 AWG [8 35mm<sup>2</sup>] cable.
- As this is a ground module, use of the protective cap is optional. 4. If the protective cap is used, trim its cuff to fit the cable jacket diameter.
- 5. Max cable size 1/0 AWG.
- 6. Observe current and voltage max limits (200A, 600V).
  7. Use only high-flex, fine-stranded cable and allow for at least 6mm free movement below the tool side module for cable flexing.



Rev.	Description	Initiator	Date
03	ECO 15948; Sht 3: Removed circlips, updated contact bases, and replaced lockwashers with external tooth lockwashers. Shts 2 & 3: Moved silver grease to bottom of Contact Tip (was on top on Contact Base).	SZJ	8/2/2017

9120-PG3-T Tool Side Ground Module





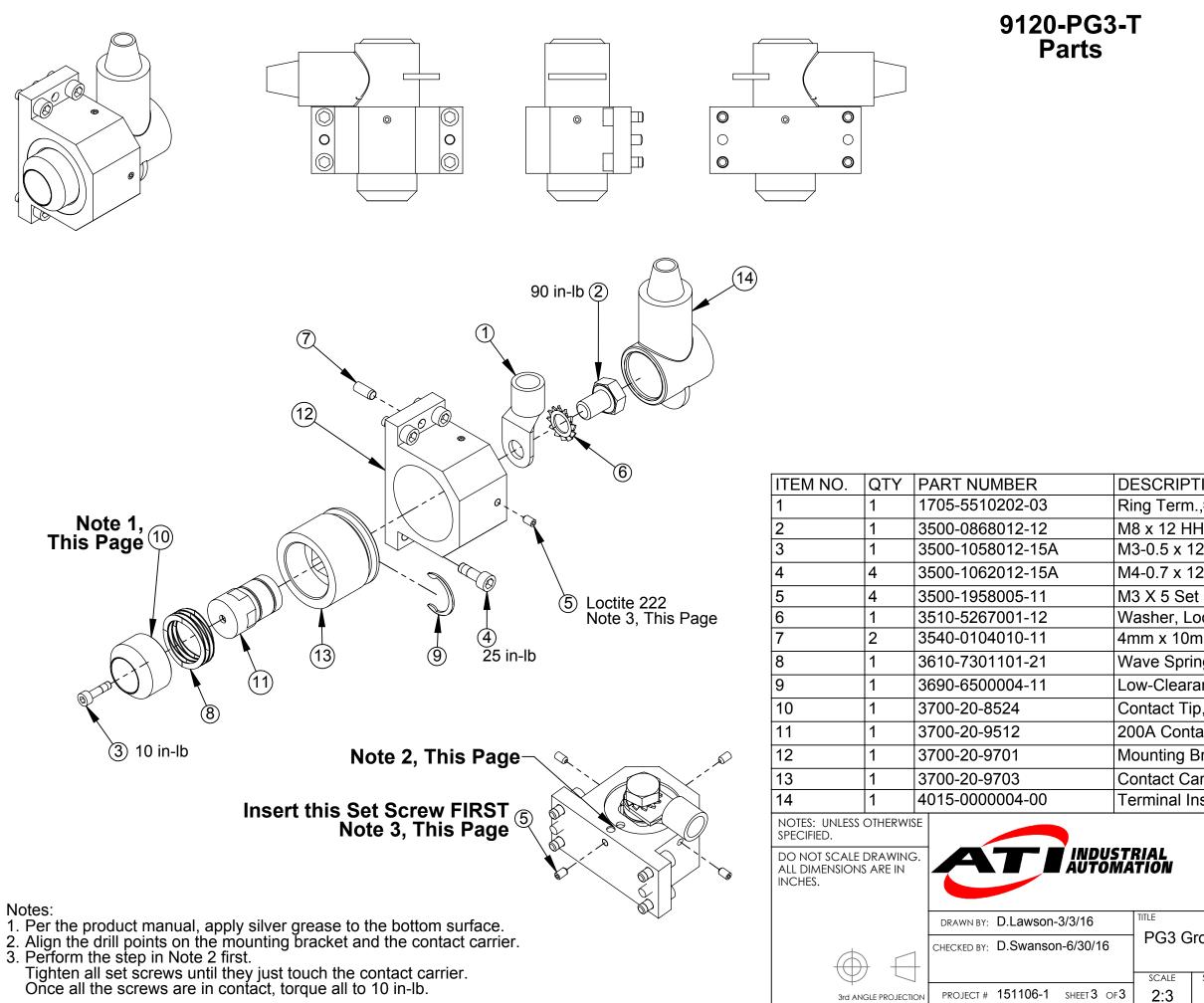
Rev.	Description	Initiator	Date
-	See Sheet1	-	-

IPTION
erm.,#2x8mm, AMP 322870
2 HHCS, Zinc, 8.8
x 12mm SHCS, Blue, Pre-Applied
x 12mm SHCS, Blue, Pre-Applied
Set screw
, Lock, Ext. Tooth, M8, Steel, Zn Plt, DIN 6797A
10mm Dowel Alloy Steel
earance C-Style Ring for 5/8" Shaft Dia.
ATOR POST, MASTER
: Tip, 200A, Master, Silver Plate
Base, 200A, Bolt Type, PAXX Master
ng Bracket, PG3
Carrier, PG3-M
al Insulator Cap, Tab, 8-2 AWG, Black
1031 Goodworth Drive, Apex, NC 27539, USA Tel: +1.919.772.0115 Email: info@ati-ia.com Fax: +1.919.772.8259 www.ati-ia.com ISO 9001 Registered Company
PROPERTY OF ATI INDUSTRIAL AUTOMATION, INC. NOT TO BE REPRODUCED IN ANY MANNER EXCEPT ON ORDER OR WITH PRIOR WRITTEN AUTHORIZATION OF ATI.
3 Ground Module Customer Drawing
E SIZE DRAWING NUMBER REVISION

В

9630-20-PG3

n2
$U_{0}$



	Rev.	Description	Initiator	Date	
	-	See Sheet1	-	-	
I					
ION					
.,#2x8	mm	, AMP 322870			
HCS,					
2mm	SHC	S, Blue, Pre-Applied			
2mm	SHC	S, Blue, Pre-Applied			
t screv	N				
		ooth, M8, Steel, Zn Plt, DIN 6797	'A		
nm Do	owel	Alloy Steel			
ng, .9 <sup>-</sup>	1"0[	0 x .44 Lg-Smalley 14892-08			
ance (	C-St	yle Ring for 5/8" Shaft Dia.			
o, 200	Α, Τ	ool, Silver Plate			
act Ba	ase,	Bolt Type, PAXX Tool			
Bracke	et, P	G3			
arrier,	PG3	3-T			
sulate	or Ca	ap, Tab, 8-2 AWG, Black			
	103	31 Goodworth Drive, Apex, NC 27539, USA			
	Tel	: +1.919.772.0115	ו		
		:: +1.919.772.8259 www.ati-ia.com ) 9001 Registered Company			
	RTY OF A	ATI INDUSTRIAL AUTOMATION, INC. NOT TO BE REPRODUCE			
MAN	INER EX	CEPT ON ORDER OR WITH PRIOR WRITTEN AUTHORIZATION	OF ATI.		
ound	Mod	lule Customer Drawing			
	ound Module Customer Drawing				

E	SIZE	DRAWING NUMBER	REVISION
}	В	9630-20-PG3	03