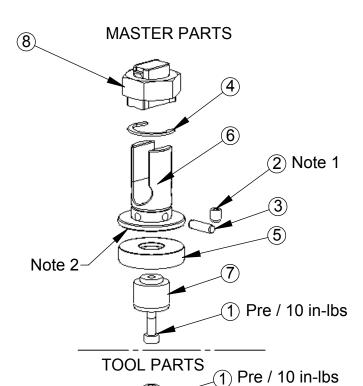
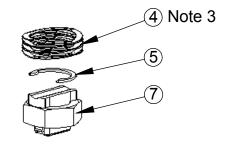


Rev.	Description	Initiator	Date
-	See Sheet1	-	-



Note 2-



(8) Note 3

(2) Note 1

*Field Service Kit: 9005-20-2255 contains items identified with asterisks.

	ITEM NO.	PART NUMBER	DESCRIPTION
*	1	3500-1058012-15A	M3 x 12mm SHCS Blue Dyed Magni-565, ND Microspheres
*	2	3500-1962005-11	Set Screw M4 x 5 Cup Point
*	3	3540-0103012-21	3mm x 12mm Dowel, SS (DIN 2338)
*	4	3690-6500004-11	Low-Clearance C-Style Ring for 5/8" Shaft Dia.
*	5	3700-20-1544	Contact Tip, Master
*	6	3700-20-4152	CONTACT BASE, MASTER
*	7	3700-20-4153	INSULATOR POST, MASTER
*	8	3700-20-4162	SPLIT-BOLT CABLE CLAMP

*Field Service Kit: 9005-20-2253 contains items identified with asterisks.

	ITEM NO.	PART NUMBER	DESCRIPTION
*	1	3500-1058008-15A	M3 X 8 SHCS Blue Dyed Magni-565, ND Microspheres
*	2	3500-1962005-11	Set Screw M4 x 5 Cup Point
*	3	3540-0103012-21	3mm x 12mm Dowel, SS (DIN 2338)
*	4	3610-7301101-21	Wave Spring, .91"OD x .44 Lg-Smalley 14892-08
*	5	3690-6500004-11	Low-Clearance C-Style Ring for 5/8" Shaft Dia.
*	6	3700-20-4158	CONTACT TIP, TOOL
*	7	3700-20-4162	SPLIT-BOLT CABLE CLAMP
*	8	3700-20-7096	Narrow #2 Contact Base, Tool
*	9	4010-0000041-01	V-RING

Tool Side Contact Bases & Springs 3700-20-4157 **Headed Contact Base** Use with Spring 3610-1902501-21 See Note 3 3700-20-7096 Headless Contact Base Use with Spring 3610-7301101-21

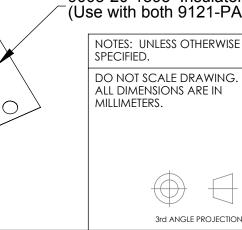
Notes:

- Apply Loctite 7649 Primer & Loctite 222. Then install flush with surface to .010" below. Apply conductive silver grease to large flat surface.

 Two types of tool-side contact bases and springs have been used.

 When ordering "Contactkit" as referenced above, the headless contact base will be supplied. If only the spring is required, identify the contact base type using the images at the right and order the appropriate spring.

9005-20-1895 Insulator Sheet. Used between fiberglass cover and aluminum plate. (Use with both 9121-PA2-M and 9121-PA2-T)





1031 Goodworth Drive, Apex, NC 27539, USA Tel: +1.919.772.0115 Email: info@ati-ia.com Fax: +1.919.772.8259 www.ati-ia.com ISO 9001 Registered Company

PROPERTY OF ATI INDUSTRIAL AUTOMATION, INC. NOT TO BE REPRODUCED IN ANY MANNER EXCEPT ON ORDER OR WITH PRIOR WRITTEN AUTHORIZATION OF ATI.



DRAWN BY: D.Lawson, 6/29/04 CHECKED BY: J.Snape, 6/29/04 D.Mushow 7/29/10

PA2 Power Module, Service Parts

SCALE 1:2 В

DRAWING NUMBER 9630-20-PA2 REVISION 12