
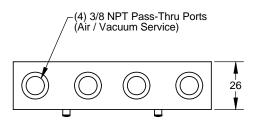
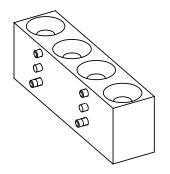
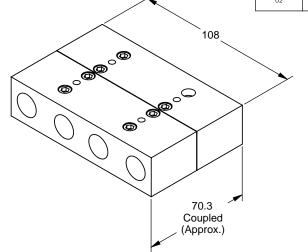
## P38A Master Module (9120-P38A-M)





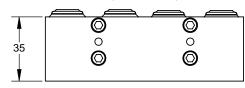


P38A-M No Serviceable Parts

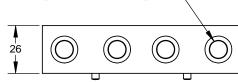


Rev. Description Initiator Date 01 Initial Issue PS 10/25/2004 ECO 7975: Update formatting of drawing. Removed mounting hardware. Added note about optional 02 LDB 8/31/2010 mounting hardware

P38A Tool Module (9120-P38A-T)



(4) 3/8 NPT Pass-Thru Ports (Air / Vacuum Service)



## Notes:

Extra mounting hardware provided for "piggy-back" applications.

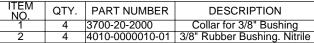
## Material of Construction:

- Housing Anodized Aluminum
  Other Nitrile, Brass

## Operation:

- Pneumatic Operation Only.
  For optimum performance inspect mating surfaces regularly to ensure they are free of debris.





NOTES: UNLESS OTHERWISE SPECIFIED. INDUSTRIAL AUTOMATION DO NOT SCALE DRAWING ALL DIMENSIONS ARE IN MILLIMETERS.

1031 Goodworth Drive, Apex, NC 27539, USA Tel: +1.919.772.0115 Email: info@ati-ia.com Fax: +1.919.772.8259 www.ati-ia.com ISO 9001 Registered Company

PROPERTY OF ATI INDUSTRIAL AUTOMATION, INC. NOT TO BE REPRODUCED IN ANY MANNER EXCEPT ON ORDER OR WITH PRIOR WRITTEN AUTHORIZATION OF ATI.



DRAWN BY: P.Sparrow, 10/25/04 CHECKED BY: B. Digeso, 11/1/04

PROJECT # 030725-3 SHEET 1 OF 1

P38A Module Drawing

SCALE DRAWING NUMBER В 9630-20-P38A 3:4

REVISION 02