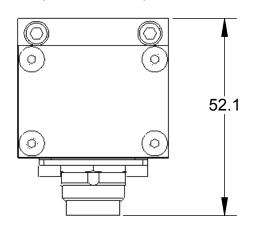
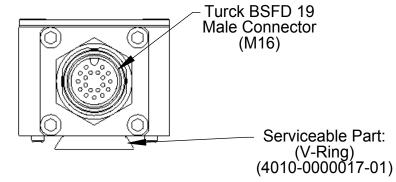
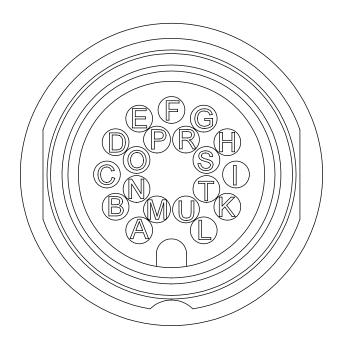
PROPERTY OF ATI INDUSTRIAL AUTOMATION, INC. NOT TO BE REPRODUCED IN ANY MANNER EXCEPT ON ORDER OR WITH PRIOR WRITTEN AUTHORIZATION OF ATI.

KF19 Master Module (9120-KF19-M)

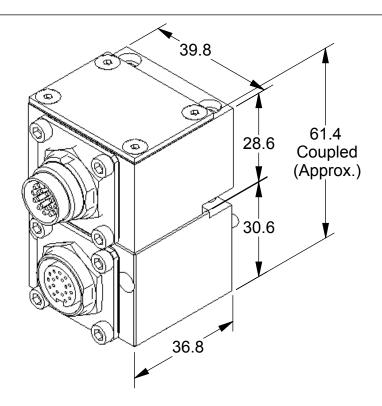






Notes:

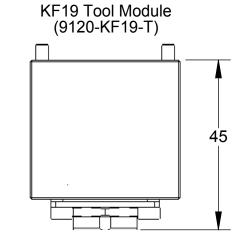
 Large views of connectors are 4:1 scale.
Pin "O" on the Turck connector is First-to-mate Last-to-break at the Tool Changer interface. This pin is recommended for use as ground.

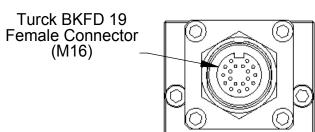


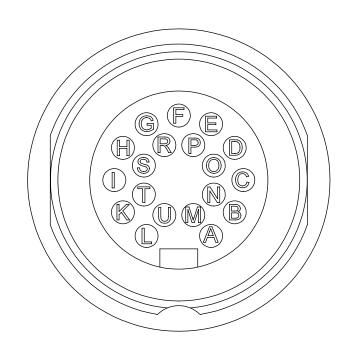
KF19 Pin Out

KF19 PIN Out		
KF19 Master		KF19 Tool
Turck BSFD 19		Turck BKFD 19
Male Connector	r	Female Connector
Α	>>	A
В	>>	B
C	>>	C
D	>>	D
E	>>	E
F	>>	F
G	>>	G
H	>>	H
	>>	
K	>>	K
L	>>	L
M	>>	M
N	>>	N
P	>>	P
R	>>	R
S	>>	S
T	>>	T
U	>>	U
O	>>	O
	GROUND	









NOTES: UNLESS OTHERWISE SPECIFIED

DO NOT SCALE DRAWING. DRAWN IN SOLIDWORKS. ALL DIMENSIONS ARE IN MILLIMETERS.



1031 Goodworth Drive, Apex, NC 27539, USA Tel: +1.919.772.0115 Email: info@ati-ia.com Fax: +1.919.772.8259 www.ati-ia.com ISO 9001 Registered Company

DRAWN BY: J. Williams 11/19/07 CHECKED BY: D Lawson 11/20/07 WEIGHT LBS: .45

ASSEMBLY REF:

KF19 Module Drawing

SCALE DRAWING NUMBER SIZE **B** 1:1 9630-20-KF19-01



PRODUCT RELEASE # 070927-2 DATE: SHEET 1 OF 1