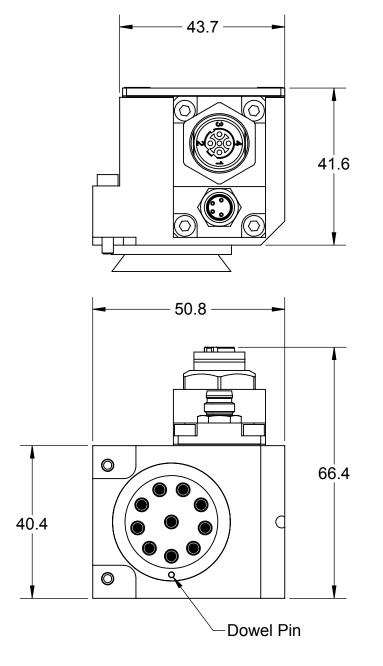
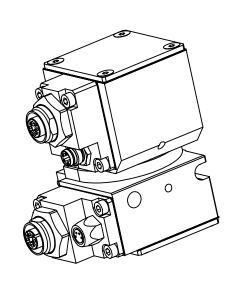


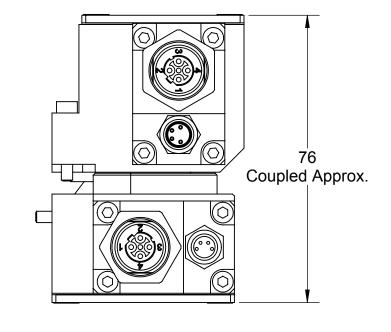
"DANGER!" - Electrical Shock Hazard


This module has a Voltage of 50V or greater, NO contact should be attempted before removing power. This especially includes separation or insertion of the mating connectors or any contact with the tool changer or its components.

9120-KE8 MASTER

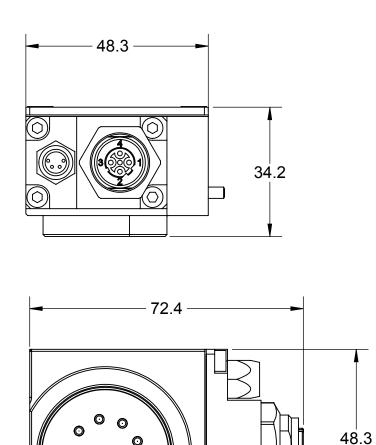








9120-KE8 TOOL



- Ethernet shield is passed from Master to Tool through Pin10 on the Pin Block.
 M8, 4-Contact Turck Connector rated @ 4A/125 VAC.
 M12, 4-Contact D-Coded Ethernet Connector rated @ 2A/60V.

Notes:



1031 Goodworth Drive, Apex, NC 27539, USA Tel: +1.919.772.0115 Email: info@ati-ia.com Fax: +1.919.772.8259 www.ati-ia.com ISO 9001 Registered Company

PROPERTY OF ATI INDUSTRIAL AUTOMATION, INC. NOT TO BE REPRODUCED IN ANY MANNER EXCEPT ON ORDER OR WITH PRIOR WRITTEN AUTHORIZATION OF ATI.

3rd ANGLE PROJECTION

CHECKED BY: W Berrocal, 12/22/17

DRAWN BY: I Khan, 12/6/2016

L Jamshidi, 01/12/17

PROJECT # 161130-3 SHEET 1 OF 3

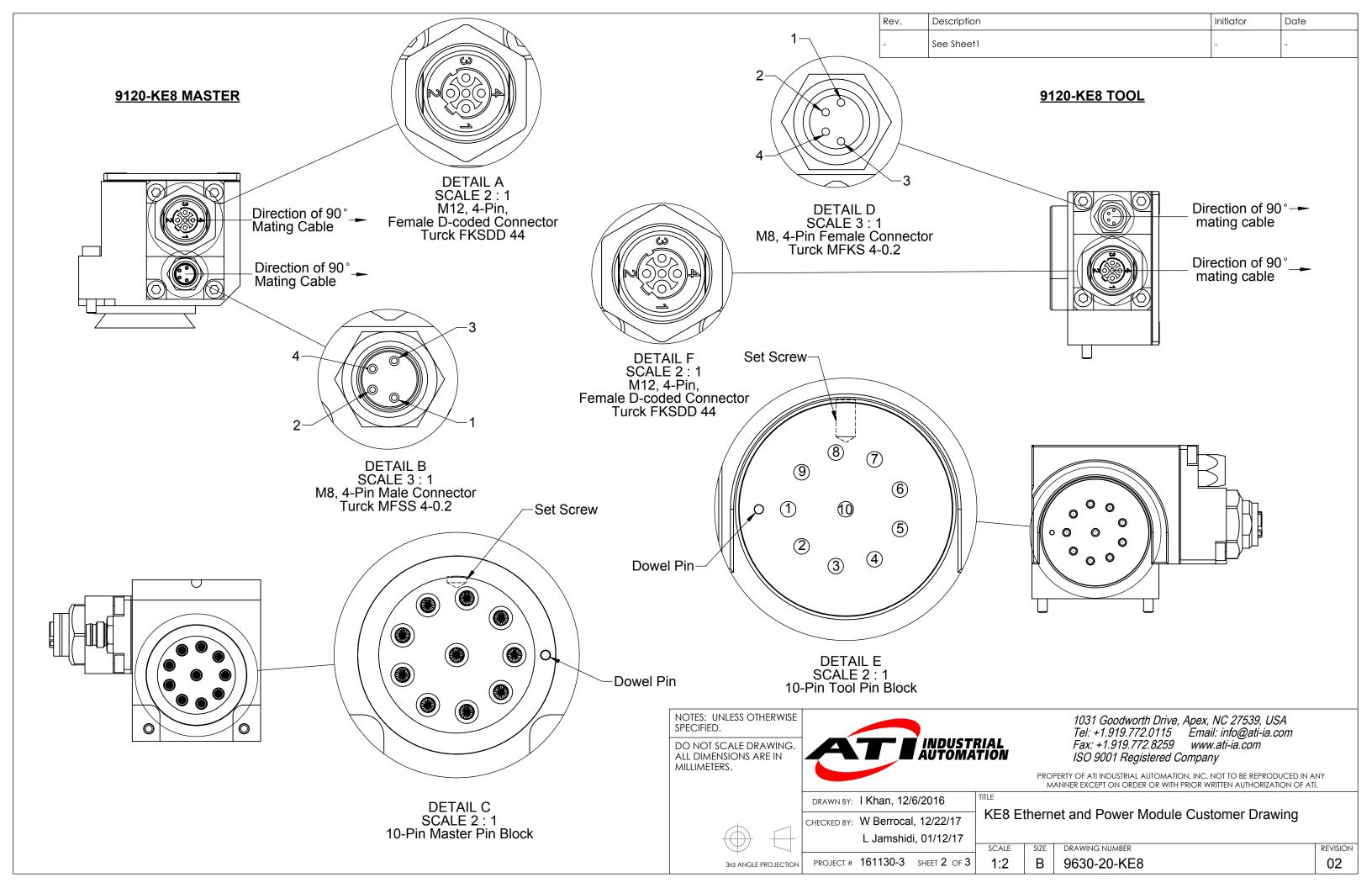
Dowel Pin-

KE8 Ethernet and Power Module Customer Drawing

DRAWING NUMBER SCALE 1:2 В 9630-20-KE8

02

REVISION



Rev.	Description	Initiator	Date
-	See Sheet1	-	-

WIRING SCHEMATIC

