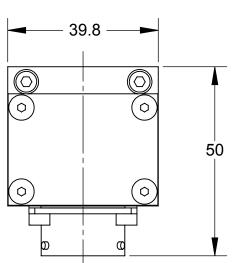
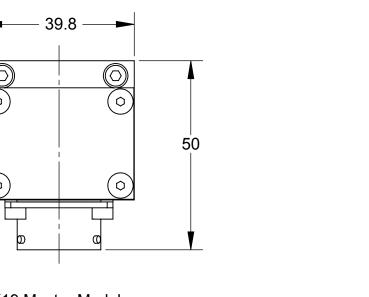
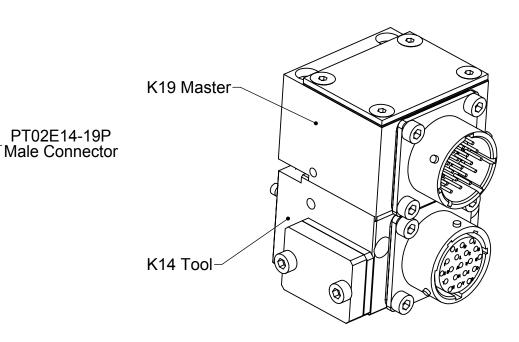
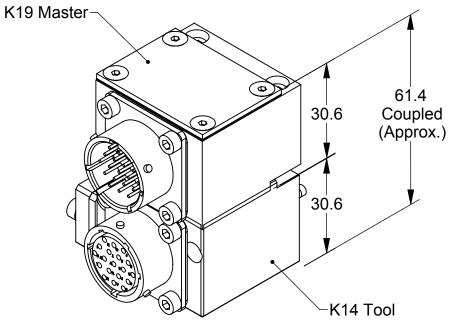
PROPERTY OF ATI INDUSTRIAL AUTOMATION, INC. NOT TO BE REPRODUCED IN ANY MANNER EXCEPT ON ORDER OR WITH PRIOR WRITTEN AUTHORIZATION OF ATI.



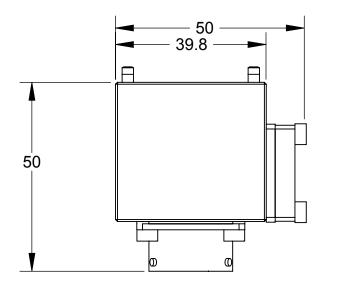
K19 Master Module (9120-K19-M)



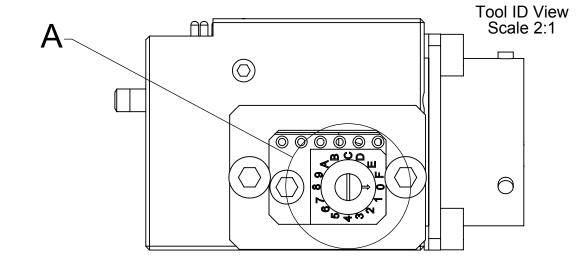








K14 Tool Module (9120-K14-T) 19.1



Serviceable Part: (V-Ring) - (4010-0000017-01)

1. Pin "V" on the Amphenol connector is First-to-mate Last-to-break at the Tool Changer interface. This pin is recommended for use as ground.



DO NOT SCALE DRAWING. DRAWN IN SOLIDWORKS. ALL DIMENSIONS ARE IN MILLIMETERS.



3rd ANGLE PROJECTION



PT02E14-19S Female Connector

> 1031 Goodworth Drive, Apex, NC 27539, USA Tel: +1.919.772.0115 Email: info@ati-ia.com Fax: +1.919.772.8259 www.ati-ia.com ISO 9001 Registered Company

DRAWN BY: J. Williams 10/8/08

CHECKED BY: DKL/DTM 10/9/08

WEIGHT LBS: .45 ASSEMBLY REF:

K19-M, K14-T Module Drawing

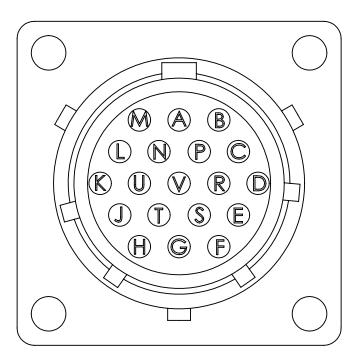
SCALE SIZE 1:1

DRAWING NUMBER 9630-20-K19M K14T-01

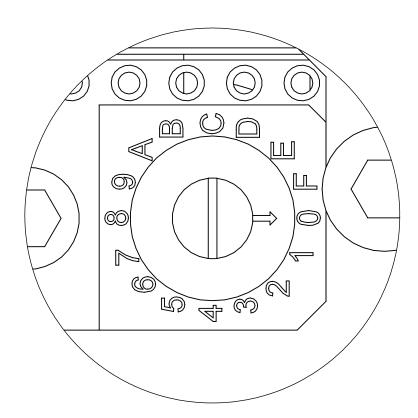
PRODUCT RELEASE # 080218-1 DATE:

SHEET 1 OF 2





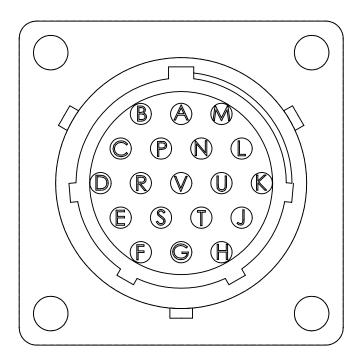
PT02E14-19P Male Connector



DETAIL A SCALE 6 : 1

K19-M to K14-T Pin Out

| K19 M | | K14 Tool | | | | | | | | | |
|----------------|-------------------|----------|------------------|--|--|--|---|--|---|--|--|
| PT02E14-19P | | | PT02E14-19S | | | | | | | | |
| Male Connector | | | Female Connector | | | | | | | | |
| | | | | | | | | | | | |
| Γ | A | | A | | | | | | | | |
| | | | В | | | | | | | | |
| В | | | | | | | | | | | |
| С | | | С | | | | | | | | |
| D | | | D | | | | | | | | |
| E | | | E | | | | | | | | |
| | F | | F | | | | | | | | |
| | G | | G | | | | | | | | |
| Н | | | H | | | | | | | | |
| L | J | | <u></u> | | | | | | | | |
| K L | | | K L | | | | | | | | |
| | | | | | | | M | | M | | |
| | | | | | | | N | | N | | |
| | Р | Switch | No Connect | | | | | | | | |
| - | R | | No Connect | | | | | | | | |
| | S | | No Connect | | | | | | | | |
| - | T T | | No Connect | | | | | | | | |
| Common | . U | | No Connect | | | | | | | | |
| | | | 170 COITIECT | | | | | | | | |
| | V | | VI | | | | | | | | |



PT02E14-19S Female Connector

Binary Output of Tool ID

| Billary Catput of 10011B | | | | | | | | |
|--------------------------|-----|-----|-----|-----|--------|--|--|--|
| Switch | Pin | Pin | Pin | Pin | | | | |
| Selection | Р | S | R | Т | Switch | | | |
| 0 | 0 | 0 | 0 | 0 | | | | |
| 1 | 0 | 0 | 0 | 1 | | | | |
| 2 | 0 | 0 | 1 | 0 | | | | |
| 3 | 0 | 0 | 1 | 1 | | | | |
| 4 | 0 | 1 | 0 | 0 | | | | |
| 5 | 0 | 1 | 0 | 1 | | | | |
| 6 | 0 | 1 | 1 | 0 | | | | |
| 7 | 0 | 1 | 1 | 1 | | | | |
| 8 | 1 | 0 | 0 | 0 | | | | |
| 9 | 1 | 0 | 0 | 1 | | | | |
| Α | 1 | 0 | 1 | 0 | | | | |
| В | 1 | 0 | 1 | 1 | | | | |
| С | 1 | 1 | 0 | 0 | | | | |
| D | 1 | 1 | 0 | 1 | | | | |
| E | 1 | 1 | 1 | 0 | | | | |
| F | 1 | 1 | 1 | 1 | | | | |

NOTES: UNLESS OTHERWISE SPECIFIED

DO NOT SCALE DRAWING. DRAWN IN SOLIDWORKS. ALL DIMENSIONS ARE IN MILLIMETERS.



INDUSTRIAL AUTOMATION

1031 Goodworth Drive, Apex, NC 27539, USA Tel: +1.919.772.0115 Email: info@ati-ia.com Fax: +1.919.772.8259 www.ati-ia.com ISO 9001 Registered Company

DRAWN BY: J. Williams 10/8/08

CHECKED BY: DKL/DTM 10/9/08

WEIGHT LBS: .45

ASSEMBLY REF:

K19-M, K14-T Module Drawing

SCALE SIZE **B** DRAWING NUMBER 1:1

9630-20-K19M K14T-01

PRODUCT RELEASE # 080218-1 DATE: SHEET 2 OF 2