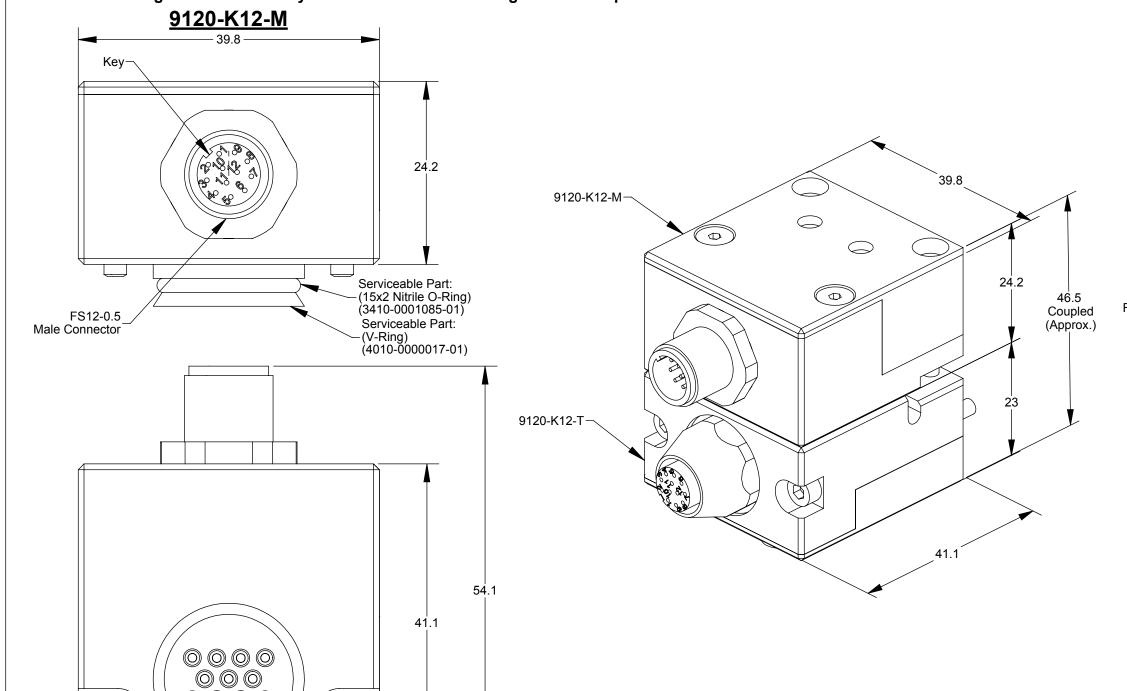


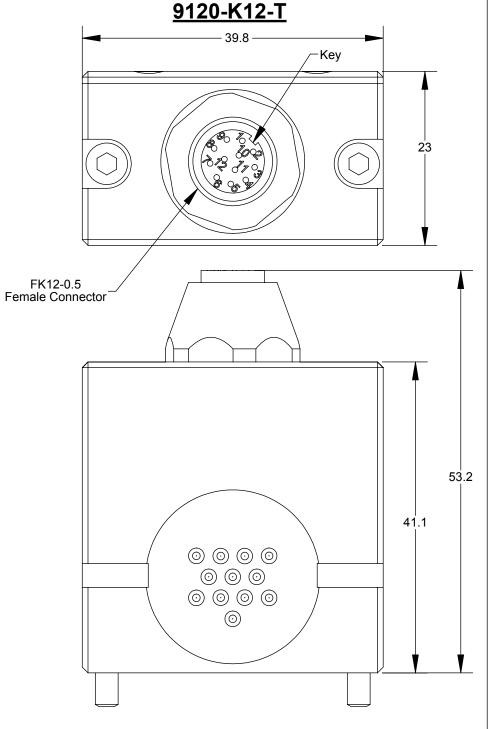
"DANGER!" - Electrical Shock Hazard

0000

This module has a Voltage of 50V or greater, NO contact should be attempted before removing power. This especially includes separation or insertion of the mating connectors or any contact with the tool changer or its components.







NOTES: UNLESS OTHERWISE SPECIFIED.

DO NOT SCALE DRAWING. ALL DIMENSIONS ARE IN MILLIMETERS.



1031 Goodworth Drive, Apex, NC 27539, USA Tel: +1.919.772.0115 www.ati-ia.com Fax: +1.919.772.8259 ISO 9001 Registered Company

PROPERTY OF ATI INDUSTRIAL AUTOMATION, INC. NOT TO BE REPRODUCED IN ANY MANNER EXCEPT ON ORDER OR WITH PRIOR WRITTEN AUTHORIZATION OF ATI.

CHEC

3rd ANGLE PROJECTION

DRAWN BY: J.Snape, 9/27/05

CHECKED BY: DKL, 9/27/05

K12 Module Drawing

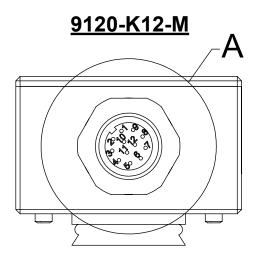
PROJECT # 050607-1 SHEET 1 OF 3 3:2

SIZE DRAWING NUMBER
B 9630-20-K12

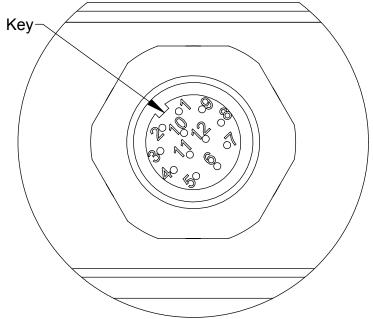
G NUMBER -20-K12

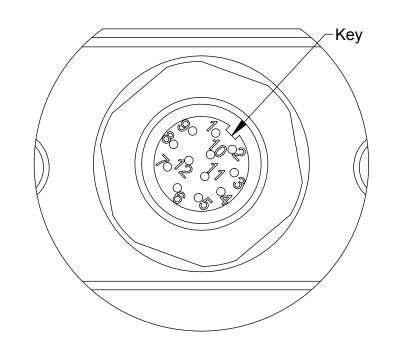
REVISION

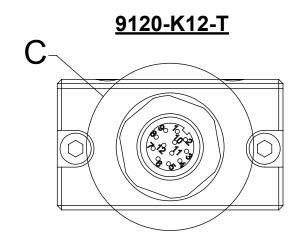
05



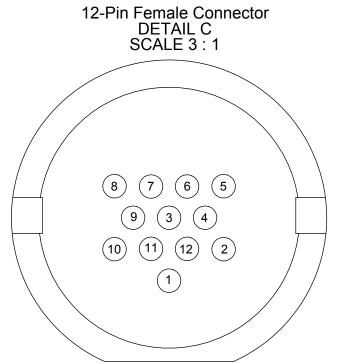
0000 B

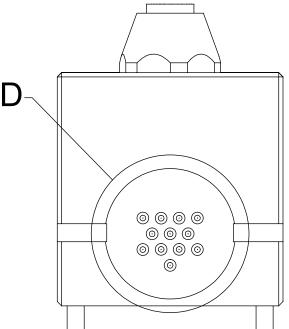


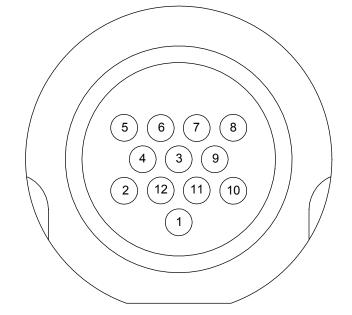




12-Pin Male Connector DETAIL A SCALE 3: 1







12-Pin Pin Block DETAIL B SCALE 3:1

12-Pin Pin Block DETAIL D **SCALE 3:1**

NOTES: UNLESS OTHERWISE SPECIFIED.

DO NOT SCALE DRAWING. ALL DIMENSIONS ARE IN MILLIMETERS.



1031 Goodworth Drive, Apex, NC 27539, USA Tel: +1.919.772.0115 www.ati-ia.com Fax: +1.919.772.8259 ISO 9001 Registered Company

PROPERTY OF ATI INDUSTRIAL AUTOMATION, INC. NOT TO BE REPRODUCED IN ANY MANNER EXCEPT ON ORDER OR WITH PRIOR WRITTEN AUTHORIZATION OF ATI.

3rd ANGLE PROJECTION

1	CHEC
7	

DRAWN BY: J.Snape, 9/27/05 K12 Module Drawing ECKED BY: DKL, 9/27/05

SCALE DRAWING NUMBER PROJECT # 050607-1 SHEET 2 OF 3 3:2 9630-20-K12

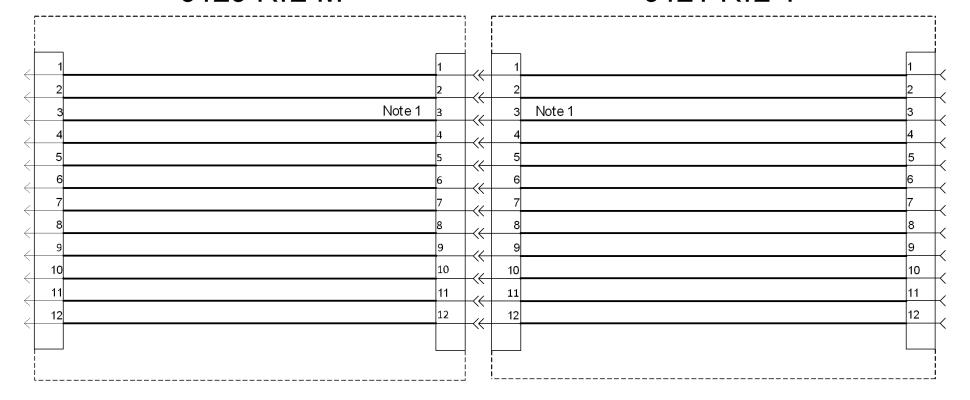
REVISION

05

9120-K12-M

9121-K12-T

Turck FS12-0.5 M12, 12-Pin Male Connector



Turck FK 12-0.5 M12, 12-Pin Female Connector

NOTES: UNLESS OTHERWISE SPECIFIED.

DO NOT SCALE DRAWING. ALL DIMENSIONS ARE IN MILLIMETERS.



SHEET 3 OF 3

1031 Goodworth Drive, Apex, NC 27539, USA Tel: +1.919.772.0115 www.ati-ia.com Fax: +1.919.772.8259 ISO 9001 Registered Company

PROPERTY OF ATI INDUSTRIAL AUTOMATION, INC. NOT TO BE REPRODUCED IN ANY MANNER EXCEPT ON ORDER OR WITH PRIOR WRITTEN AUTHORIZATION OF ATI.

REVISION

05

C

3rd ANGLE PROJECTION

DRAWN BY: J.Snape, 9/27/05

CHECKED BY: DKL, 9/27/05

PROJECT # 050607-1

K12 Module Drawing

3:2

SCALE SIZE DRAWING NUMBE

SIZE DRAWING NUMBER
B 9630-20-K12

Notes:

Pin "3" on the Turck Euro-fast connector is First-to-mate Last-to-break at the Tool Changer interface. This pin is recommended for use as ground.