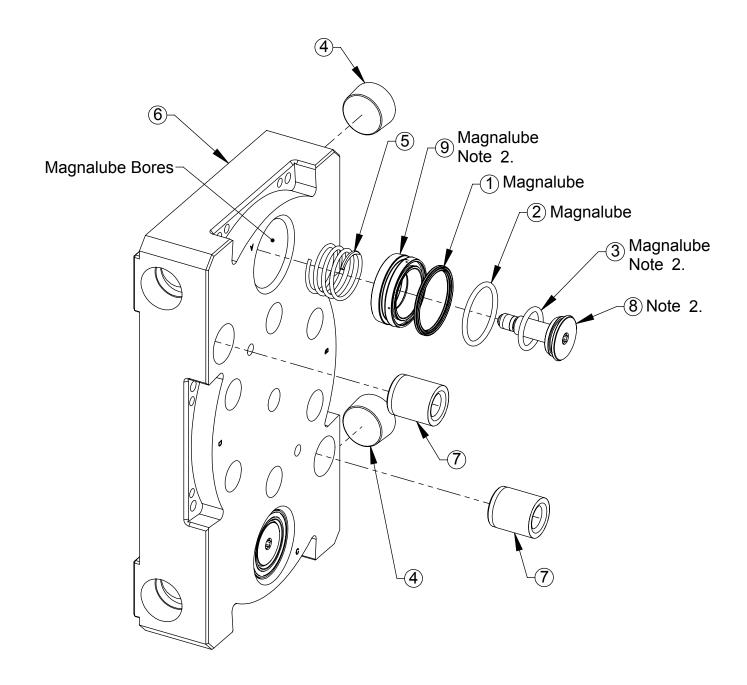
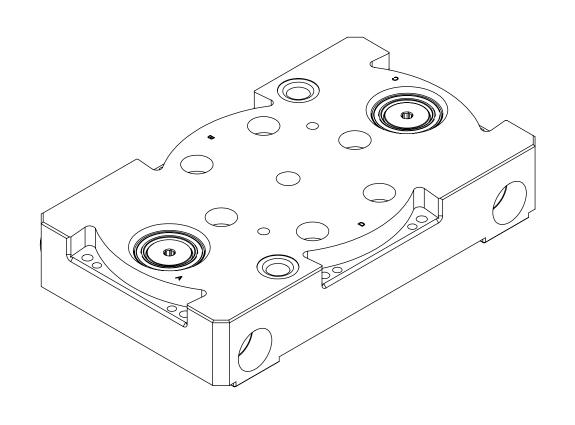


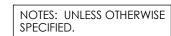
G2 Compliant Utility Coupler Tool Assembly



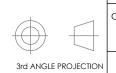


Notes:

2. See Manual for replacement parts, including older valve designs which require a spanner wrench for Stem installation. New Stems install with a hex wrench.



DO NOT SCALE DRAWING. ALL DIMENSIONS ARE IN MILLIMETERS.





1031 Goodworth Drive, Apex, NC 27539, USA Tel: +1.919.772.0115 Email: info@ati-ia.com Fax: +1.919.772.8259 www.ati-ia.com ISO 9001 Registered Company

PROPERTY OF ATI INDUSTRIAL AUTOMATION, INC. NOT TO BE REPRODUCED IN ANY MANNER EXCEPT ON ORDER OR WITH PRIOR WRITTEN AUTHORIZATION OF ATI.

DRAWN BY: D Brewer, 2/7/11

CHECKED BY: DAN, 2/10/11

PROJECT #

G2A Compliant Utility Coupler

SCALE SIZE DRAWING NUMBER

SHEET 3 OF 3 1:2 B 9630-20-GL

9630-20-GL2A-N

REVISION

06