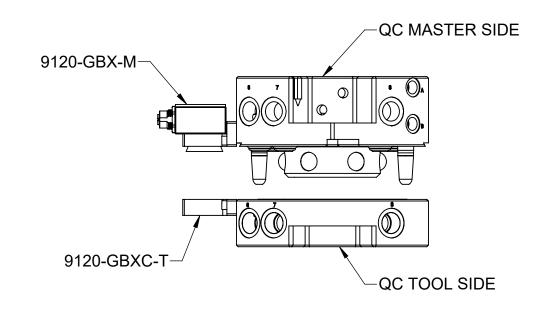
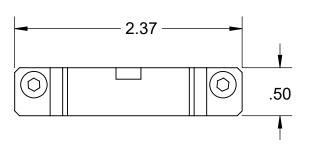
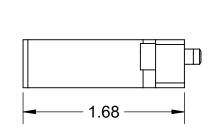


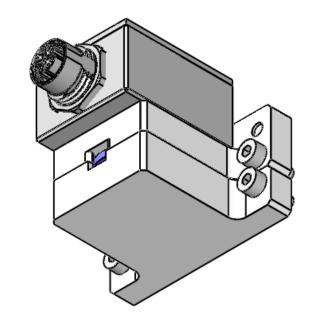
	REV.	DESCRIPTION	INITIATOR	DATE
	01	INITIAL DRAWING	DPF	11/18/2024

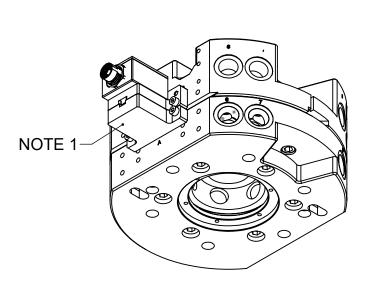


EXAMPLE ARRANGEMENT









NOTES: UNLESS OTHERWISE SPECIFIED.

DO NOT SCALE DRAWING. ALL DIMENSIONS ARE IN INCHES.



1031 Goodworth Drive, Apex, NC 27539, USA Tel: +1.919.772.0115 www.ati-ia.com Fax: +1.919.772.8259 ISO 9001 Registered Company

PROPERTY OF ATI INDUSTRIAL AUTOMATION, INC. NOT TO BE REPRODUCED IN ANY MANNER EXCEPT ON ORDER OR WITH PRIOR WRITTEN AUTHORIZATION OF ATI.

1. Orient and mount module to J16 pattern as shown. Torque to 12 in-lb.



3rd ANGLE PROJECTION

CHECKED BY: D. Karrasch, 11/22/24

PROJECT # 240719-3

DRAWN BY: D. Fitzsimmons, 11/18/24

GBX Protective Tool Cover

DRAWING NUMBER SCALE SHEET 1 OF 1 1:3 В

9630-20-GBXC

REVISION 01