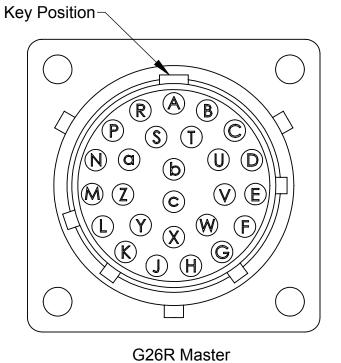
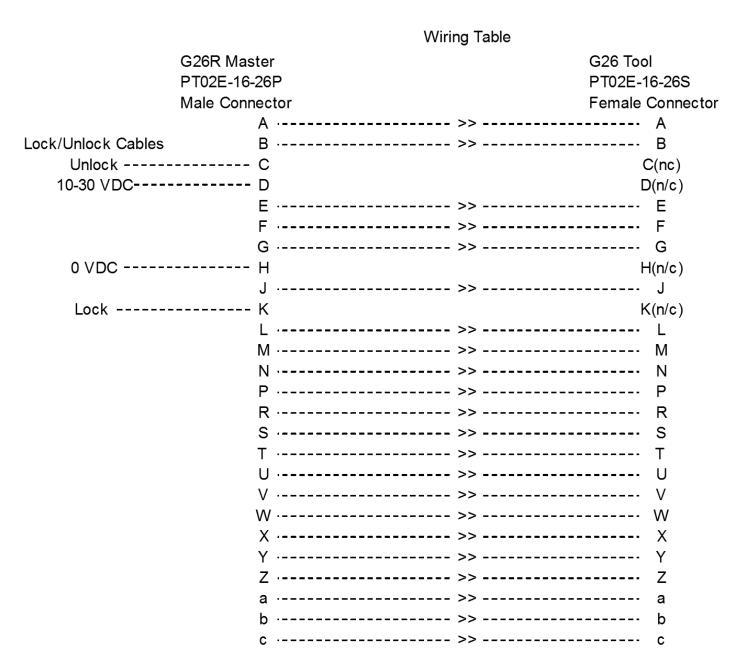


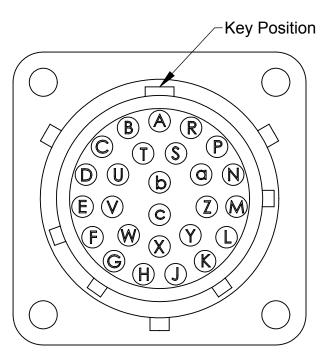
Rev.	Description	Initiator	Date
-	See Sheet1	-	-



PT02E-16-26P

Male Connector





G26 Tool PT02E-16-26S **Female Connector**

Notes:

1. Pin "c" is first to mate and last to break at the tool changer interface. This pin is recommended for use as ground.

2. Views of connectors are 2.5:1 scale.

NOTES: UNLESS OTHERWISE SPECIFIED.

DO NOT SCALE DRAWING. ALL DIMENSIONS ARE IN MILLIMETERS.



1031 Goodworth Drive, Apex, NC 27539, USA Tel: +1.919.772.0115 Email: info@ati-ia.com Fax: +1.919.772.8259 www.ati-ia.com ISO 9001 Registered Company

PROPERTY OF ATI INDUSTRIAL AUTOMATION, INC. NOT TO BE REPRODUCED IN ANY MANNER EXCEPT ON ORDER OR WITH PRIOR WRITTEN AUTHORIZATION OF ATI.



PROJECT # 070529-1 SHEET 2 OF 2

DRAWN BY: P.Sparrow, 6/6/07 CHECKED BY: D.Swanson, 6/6/07

G26R Master with G26 Tool Module Drawing

DRAWING NUMBER SCALE 1:1 9630-20-G26RM G26T

REVISION 03