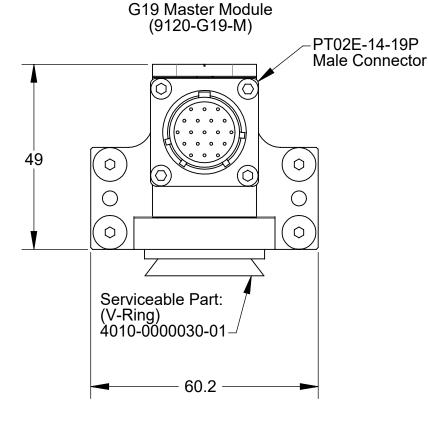
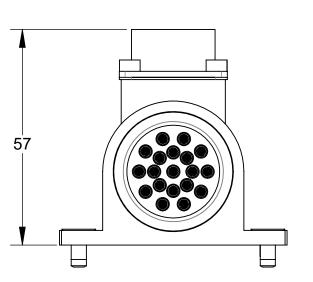
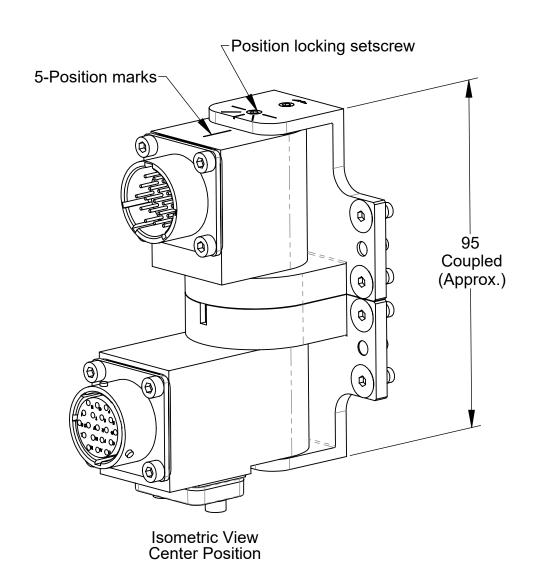
" DANGER!" - Electrical Shock Hazard

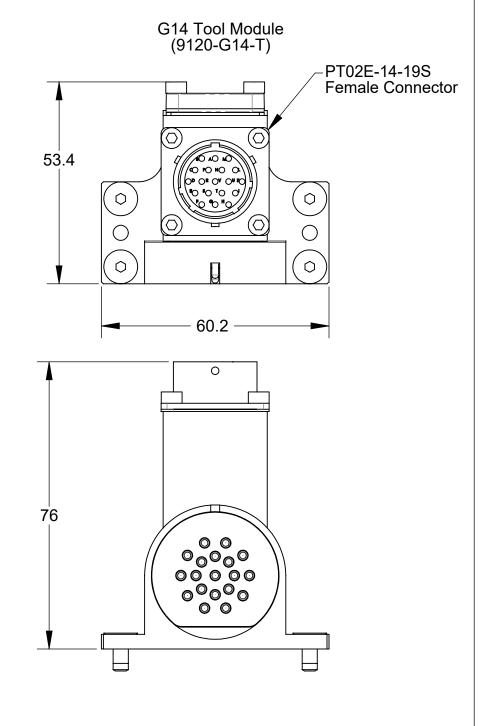
This module has a Voltage of 50V or greater, NO contact should be attempted before removing power. This especially includes separation or insertion of the mating connectors or any contact with the tool changer or its components."





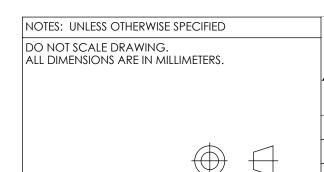


Rev. Description Initiator ECO 19665: Updated ti reflect changes in G14 Tool Module. Updated title block to new format. 03 REH 2/15/2022



Notes:

- The master module and tool module have 5-position options which can be adjusted as required.
- <u>Warning</u>: The modules must be adjusted and secured into position prior to operation, otherwise internal damage to conductors may occur.





1031 Goodworth Drive, Apex, NC 27539, USA Tel: +1.919.772.0115 Fax: +1.919.772.8259 www.ati-ia.com ISO 9001 Registered Company

DRAWN BY: D. Wagner 3/12/09 CHECKED BY: DSS 3-27-09

WEIGHT LBS: ASSEMBLY REF:

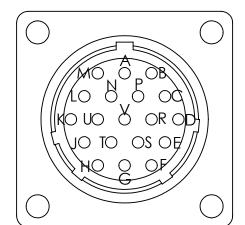
9630-20-G19M-G14T Module Drawing

SCALE DRAWING NUMBER SIZE **B** 9630-20-G19M-G14T-02 1:1

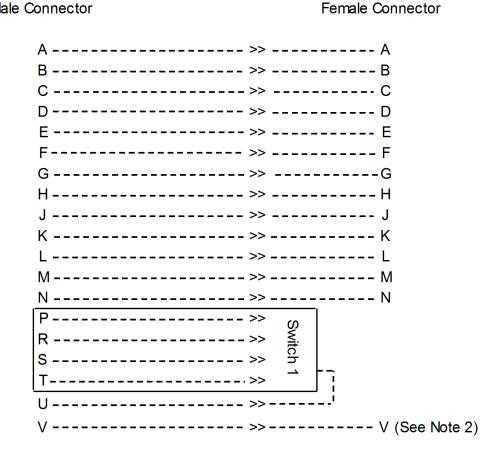
PRODUCT RELEASE # 080730-2 DATE: SHEET 1 OF 2

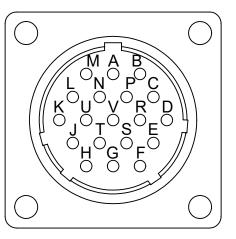
G19 to G14 Pin Out

G19 Master PT02E-14-19P Male Connector G14 Tool PT02E-14-19S



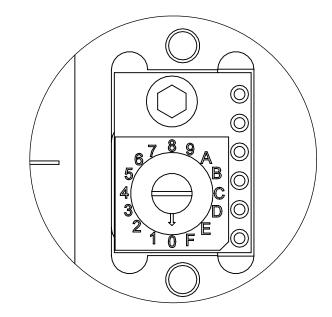
Face Side Bendix Amphenol PT02E-14-19P





Face Side

Bendix Amphenol PT02E-14-19S



DETAIL A SCALE 3 : 1

Binary Output of Tool ID

Switch	Pin	Pin	Pin	Pin
Selection	Р	S	R	Т
0	0	0	0	0
1	0	0	0	1
2	0	0	1	0
3	0	0	1	1
4	0	1	0	0
5	0	1	0	1
6	0	1	1	0
7	0	1	1	1
8	1	0	0	0
9	1	0	0	1
Α	1	0	1	0
В	1	0	1	1
С	1	1	0	0
D	1	1	0	1
Е	1	1	1	0
F	1	1	1	1

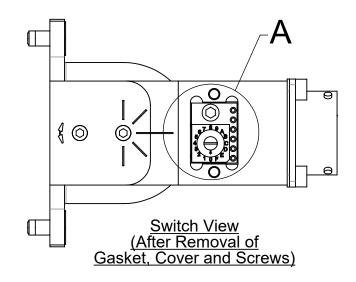
Notes:

1. Views of connectors are 3:1 scale.

2. Pin "V" on the connector is First-to-Mate Last-to-Break at Tool Changer interface. This pin is recommended for use as ground.

NOTES: UNLESS OTHERWISE SPECIFIED

DO NOT SCALE DRAWING. ALL DIMENSIONS ARE IN MILLIMETERS.





1031 Goodworth Drive, Apex, NC 27539, USA Tel: +1.919.772.0115 Fax: +1.919.772.8259 www.ati-ia.com ISO 9001 Registered Company

9630-20-G19M-G14T-02

DRAWN BY: D. Wagner 3/12/09

CHECKED BY: DSS 3-27-09 WEIGHT LBS:

9630-20-G19M-G14T Module Drawing SCALE SIZE **B** DRAWING NUMBER

PRODUCT RELEASE # 080730-2 DATE:

1:1

SHEET 2 OF 2



ASSEMBLY REF: