

3700-20-3488

3410-0001068-01

3410-0001065-01

3410-0001183-01

3610-1907501-21

Valve Stem

Buna

Mini U-Cup Seal 18mm ID x 22mm

O-Ring 14MM X 2MM Buna O-Ring 6MM X 2MM Buna D90

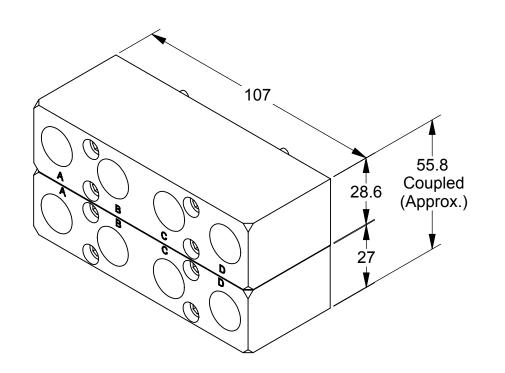
SS SPRING 7/8 OD

2

3

5

6

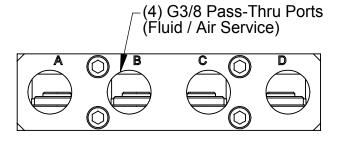


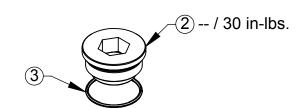
FG4A Tool Module (9120-FG4A-T)

Description

ECO 12704; Added Torque Values To Valve Stem & Plug

03





Initiator

TBC

11/7/2014

Notes:

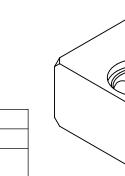
Material of Construction:

- Housing Stainless Steel
 Valve Components Buna-N, PVC & Stainless Steel

- For best results ensure fluids are near neutral pH, minimize fluid particulate size and keep fluid module mating surfaces free and clear of any debris.
 Checked ports can produce significant forces when under high supply pressures. These forces have to be overcome to achieve tool changer coupling.
- 3. Checked ports do not support vacuum conditions.

FG4A-T Serviceable Parts

ITEM NO.	QTY.	PART NUMBER	DESCRIPTION
2	4	3700-20-3288	Plug, F/A Tool
3	4	3410-0001284-01	O-ring, .669OD x .047 wall, 70D, Buna-N



SPECIFIED. DO NOT SCALE DRAWING. ALL DIMENSIONS ARE IN MILLIMETERS.

NOTES: UNLESS OTHERWISE

INDUSTRIAL AUTOMATION

1031 Goodworth Drive, Apex, NC 27539, USA Tel: +1.919.772.0115 Email: info@ati-ia.com www.ati-ia.com Fax: +1.919.772.8259 ISO 9001 Registered Company

PROPERTY OF ATI INDUSTRIAL AUTOMATION, INC. NOT TO BE REPRODUCED IN ANY MANNER EXCEPT ON ORDER OR WITH PRIOR WRITTEN AUTHORIZATION OF ATI.

PROJECT # 030725-3 SHEET 1 OF 1 3rd ANGLE PROJECTION

DRAWN BY: P.Sparrow, 10/26/04 CHECKED BY: B.Digeso, 11/1/04

FG4-M with FG4A-T Fluid/Air Module Drawing

DRAWING NUMBER SCALE 3:4 В 9630-20-FG4M FG4AT

REVISION 03