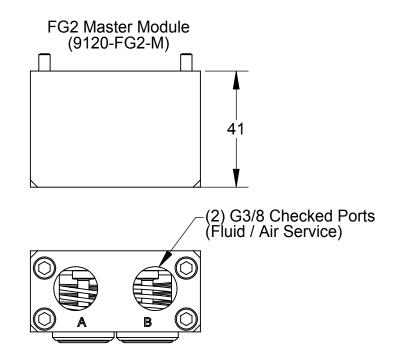
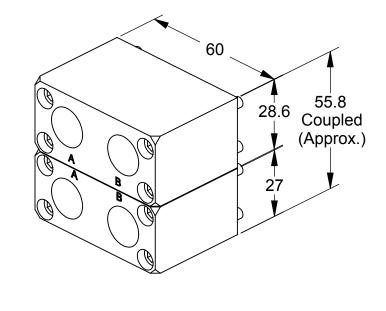
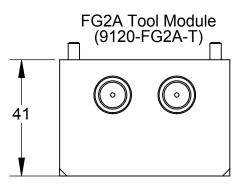
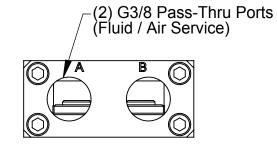
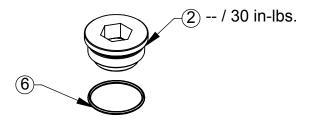
Rev.	Description	Initiator	Date
03	ECO 12704; Added Torque Values To Valve Stem & Plug; Corrected BOM Table & Renumbered As Well	TBC	11/7/2014











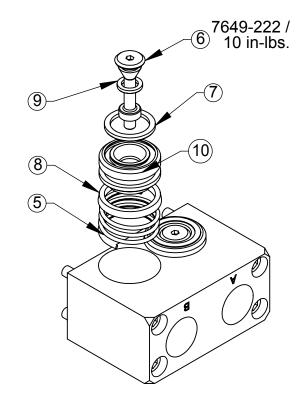


Material of Construction:

- Housing Stainless Steel
 Valve Components Buna-N, PVC & Stainless Steel

Operation:

- For best results ensure fluids are near neutral pH, minimize fluid particulate size and keep fluid module mating surfaces free and clear of any debris.
 Checked ports can produce significant forces when under high supply pressures. These forces have to be overcome to achieve tool changer coupling.
 Checked ports do not support vacuum conditions.



FG2-M Serviceable Parts

ITEM NO.	QTY.	PART NUMBER	DESCRIPTION
5	2	3610-1907501-21	SS SPRING 7/8 OD
6	2	3700-20-3488	Valve Stem
7	2	3410-0001065-01	O-Ring 14MM X 2MM Buna
8	2	3410-0001068-01	Mini U-Cup Seal 18mm ID x 22mm Buna
9	2	3410-0001183-01	O-Ring 6MM X 2MM Buna D90
10	2	3700-20-2994	Master Check Valve Piston, FA44

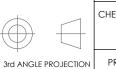
FG2A-T Serviceable Parts

ITEM NO.	QTY.	PART NUMBER	DESCRIPTION
2	2	3700-20-3288	Plug, F/A Tool
6	2	3410-0001284-01	O-ring, .669OD x .047 wall, 70D, Buna-N



1031 Goodworth Drive, Apex, NC 27539, USA Tel: +1.919.772.0115 Email: info@ati-ia.com Fax: +1.919.772.8259 www.ati-ia.com ISO 9001 Registered Company

PROPERTY OF ATI INDUSTRIAL AUTOMATION, INC. NOT TO BE REPRODUCED IN ANY MANNER EXCEPT ON ORDER OR WITH PRIOR WRITTEN AUTHORIZATION OF ATI.



1	CHECKED BY:	B.Digeso,	11/1/04	
+				
ION	PROJECT #	030725-3	SHEET 1	OF 1

DRAWN BY: P.Sparrow, 10/26/04 BY: B.Digeso, 11/1/04

SCALE

FG2-M with FG2A-T Fluid/Air Module Drawing

DRAWING NUMBER 3:4 В 9630-20-FG2M FG2AT REVISION 03