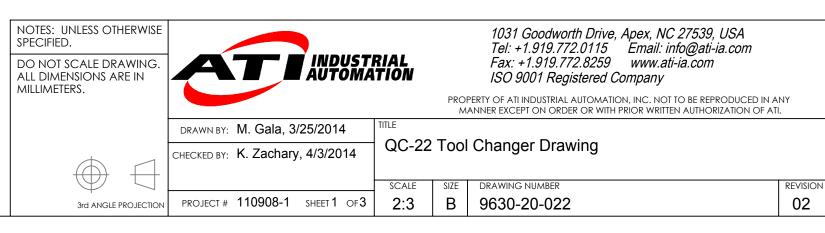


(A) Master: 9120-022M-000-000-SM (B) Tool: 9120-022T-000-000

Notes:

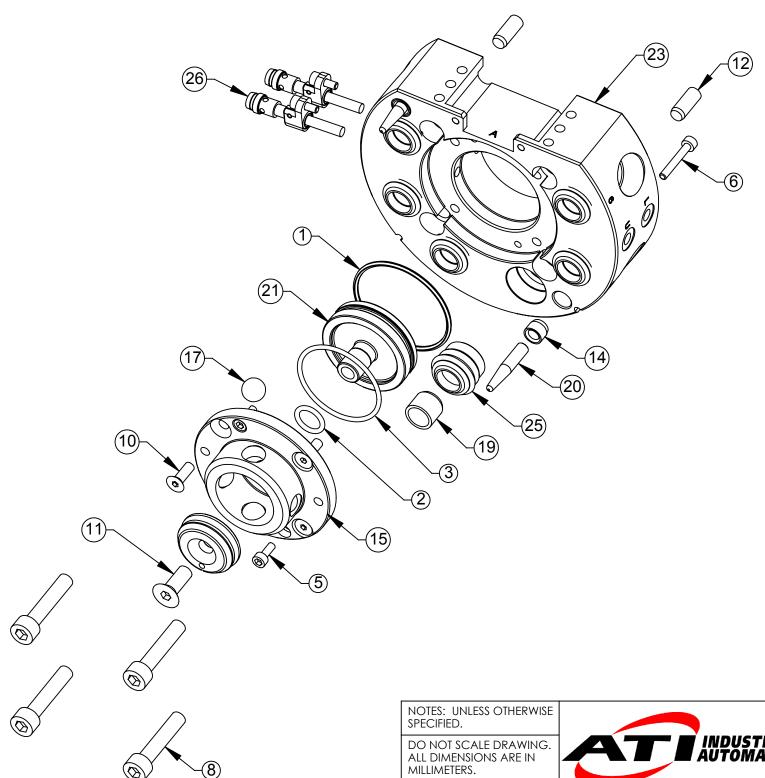
1. Master mounting hardware provided.

- Waster mounting hardware provided.
 Orientation marks are provided to assist in robot teaching.
 Optional Bolt Down for Tool Side: (4) Holes C'Bored from opposite side 4.4 deep for M4.
 Flat A accomodates a wider selection of modules due to two types of module interfaces.
 Interface plates are available to adapt the Tool Changer to specific mounting patterns.
 'SM" on end of Master part number indicates PNP quick connect Lock and
- Unlock sensors. 7. Other sensor options are available.



Rev.	Description	Initiator	Date
-	See Sheet1	-	-

QC-22 Master Assembly



1031 Goodworth Drive, Apex, NC 27539, USA Tel: +1.919.772.0115 Email: info@ati-ia.com Fax: +1.919.772.8259 www.ati-ia.com ISO 9001 Registered Company

PROPERTY OF ATI INDUSTRIAL AUTOMATION, INC. NOT TO BE REPRODUCED IN ANY MANNER EXCEPT ON ORDER OR WITH PRIOR WRITTEN AUTHORIZATION OF ATI.

PROJECT # 110908-1 SHEET 2 OF 3



DRAWN BY: M. Gala, 3/25/2014 CHECKED BY: K. Zachary, 4/3/2014

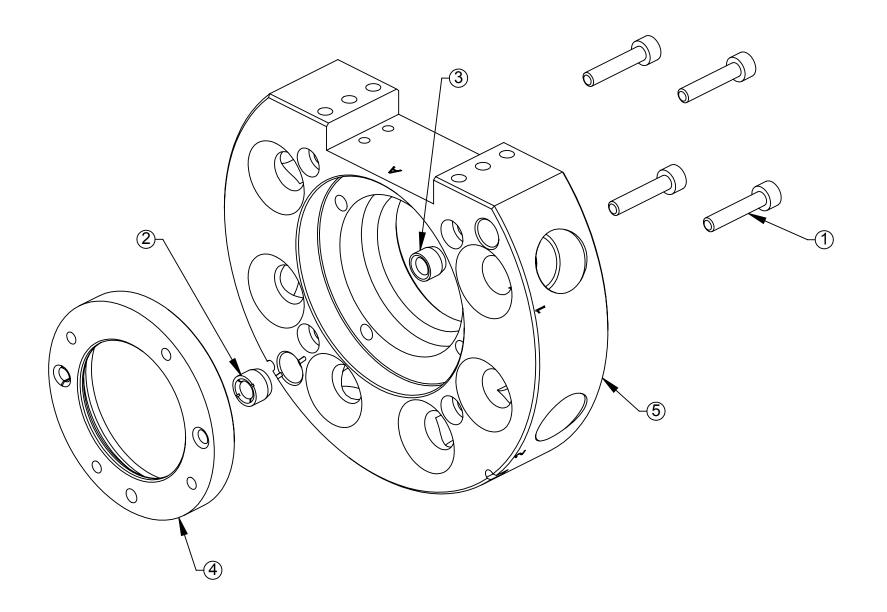
QC-22 Tool Changer Drawing

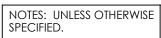
DRAWING NUMBER 2:3 9630-20-022

REVISION 02

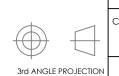
Rev.	Description	Initiator	Date
-	See Sheet1	-	-

QC-22 Tool Assembly





DO NOT SCALE DRAWING. ALL DIMENSIONS ARE IN MILLIMETERS.





1031 Goodworth Drive, Apex, NC 27539, USA Tel: +1.919.772.0115 Email: info@ati-ia.com Fax: +1.919.772.8259 www.ati-ia.com ISO 9001 Registered Company

PROPERTY OF ATI INDUSTRIAL AUTOMATION, INC. NOT TO BE REPRODUCED IN ANY MANNER EXCEPT ON ORDER OR WITH PRIOR WRITTEN AUTHORIZATION OF ATI.

DRAWN BY: M. Gala, 3/25/2014

CHECKED BY: K. Zachary, 4/3/2014

QC-2

QC-22 Tool Changer Drawing

SCALE SIZE DRAWING NUMBER
PROJECT # 110908-1 SHEET 3 OF 3 1:1 B 9630-20-022

REVISION 02