

TOOL SIDE

SIDE VIEW UNCOUPLED

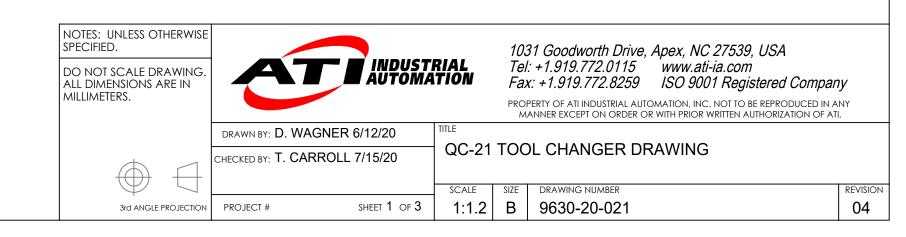
MASTER SIDE

WARNING:

DO NOT APPLY LOCK/UNLOCK AIR PRESSURE WITHOUT MASTER COVER PLATE PROPERLY ATTACHED. IF COVER PLATE IS NOT USED, MASTER SHOULD BE PROPERLY ATTACHED TO INTERFACE. FAILURE TO DÓ SO COULD RESULT IN DAMAGE TO COVER PLATE AND O-RING.

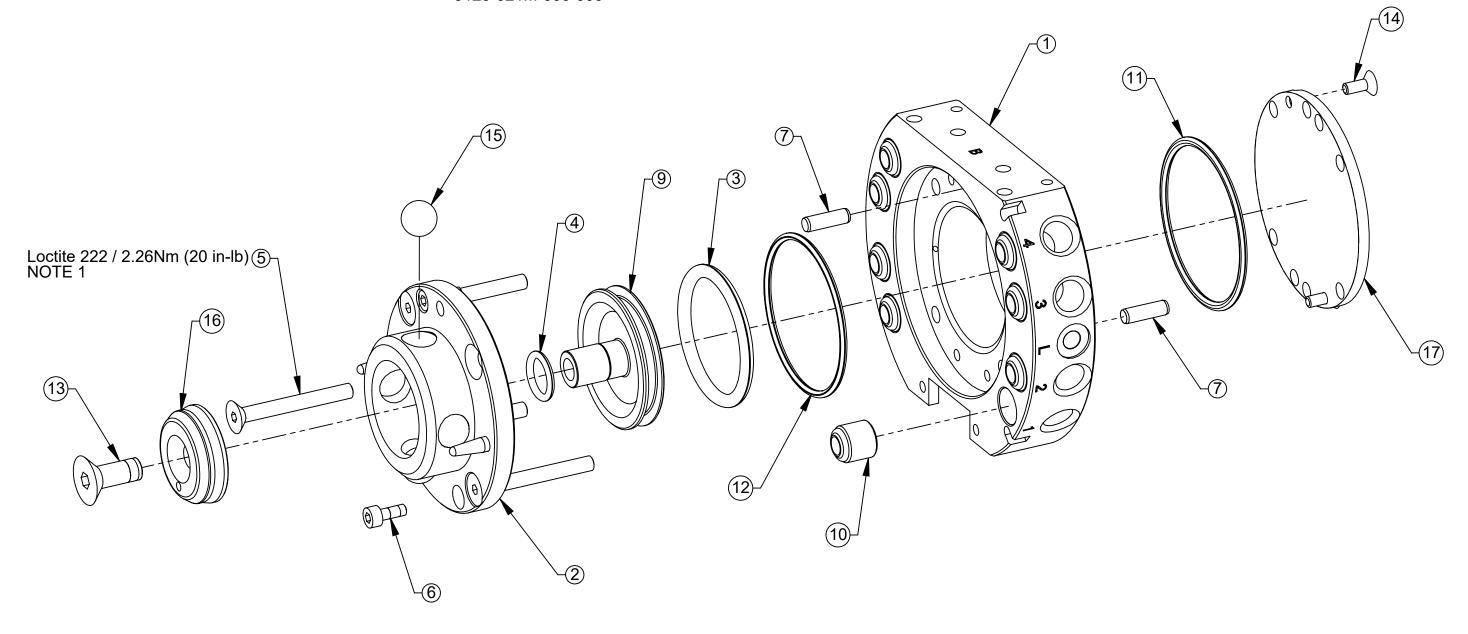
NOTES:

- MASTER MOUNTING HARDWARE PROVIDED. OPTIONAL CUSTOMER INTERFACE.
- COVER PLATE IS NOT NECESSARY IF ROBOT INTERFACE PLATE PROVIDES SEALING. THE RECOMMENDED INTERFACE PLATE BORE DEPTH WITHOUT A COVER PLATE IS 2.5mm, WITH A COVER PLATE IS 5.6mm.
 ORIENTATION MARKS ARE PROVIDED TO ASSIST IN ROBOT TEACHING.
- LOCK/UNLOCK SENSING OPTIONS ARE AVAILABLE
- INTERFACE PLATES ARE AVAILABLE TO ADAPT THE TOOL CHANGER TO SPECIFIC MOUNTING PATTERNS
- CONTACT ATI FOR FULL PART NUMBERS AND LIST OF OPTIONS



QC-21 Master Assembly

9120-021M-000-000



NOTES: UNLESS OTHERWISE SPECIFIED.

DO NOT SCALE DRAWING. ALL DIMENSIONS ARE IN MILLIMETERS.

1031 Goodworth Drive, Apex, NC 27539, USA Tel: +1.919.772.0115 www.ati-ia.com www.ati-ia.com ISO 9001 Registered Company Fax: +1.919.772.8259

PROPERTY OF ATI INDUSTRIAL AUTOMATION, INC. NOT TO BE REPRODUCED IN ANY MANNER EXCEPT ON ORDER OR WITH PRIOR WRITTEN AUTHORIZATION OF ATI.

REVISION 04

DRAWN BY: D. WAGNER 6/12/20 CHECKED BY: T. CARROLL 7/15/20

SHEET 2 OF 3

1:1

QC-21 TOOL CHANGER DRAWING

DRAWING NUMBER

9630-20-021

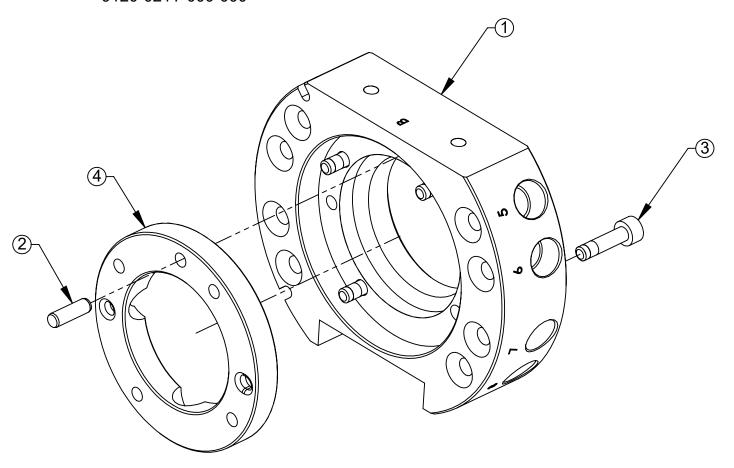
PROJECT #

3rd ANGLE PROJECTION

ASSEMBLE WITH FASTENERS AS LABELED

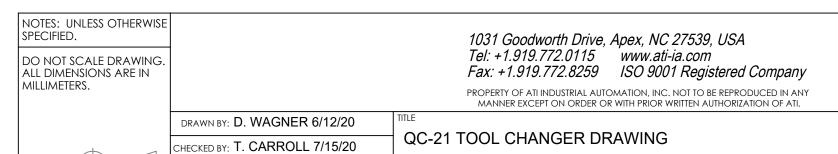
QC-21 Tool Assembly

9120-021T-000-000



3rd ANGLE PROJECTION

PROJECT #



1:1

В

SHEET 3 OF 3

DRAWING NUMBER

9630-20-021

REVISION 04